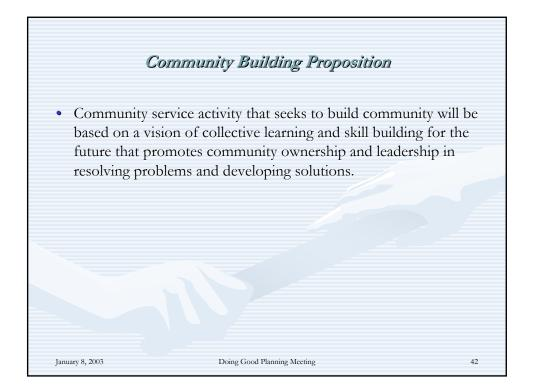
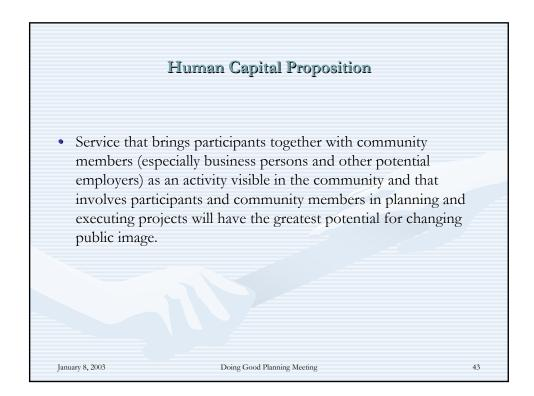
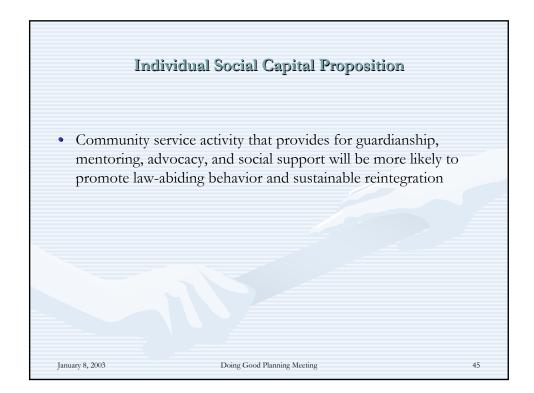


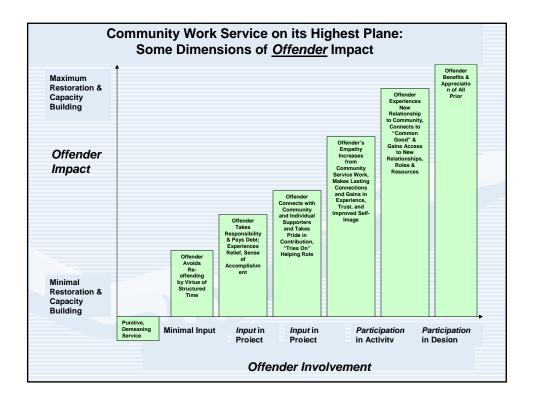
Bazemore-20

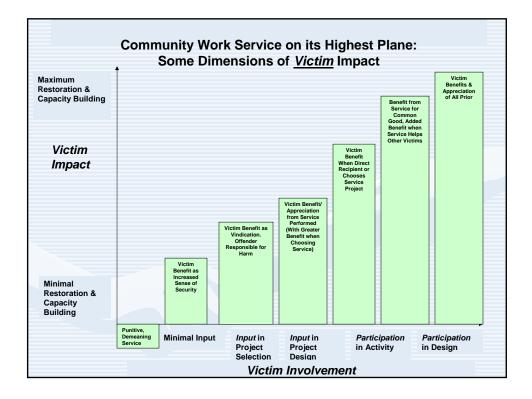




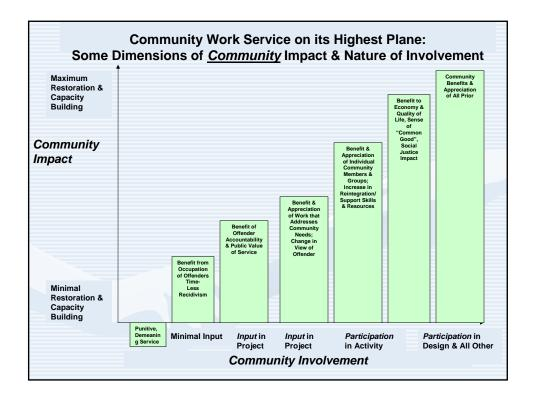





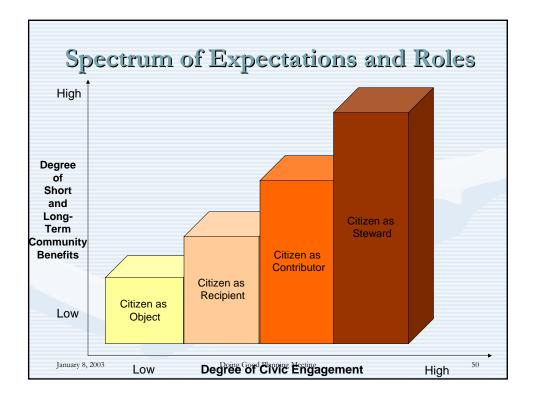


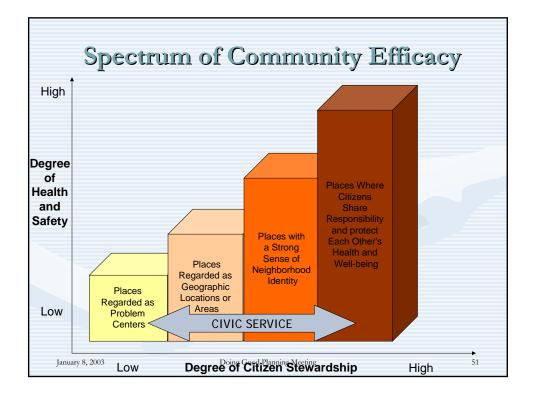


Bazemore-23









	REENTRY REPORT CARD											
(Draft)												
	1. Education	(=)										
	Percent of people leaving prison	No education q	ualification	%								
	who possess a GED, high school	GED graduate		%								
	diploma, associates degree or	High school dig	oloma	%								
	college degree	Associates degr		0/_								
			0/_									
	2. Housing											
	Percent of people leaving prison who		At 30 days	0/_0								
	reside in stable, affordable housing		At 90 days	%								
	situations		At 180 days	%								
			At 365 days	%								
	3. Health Status % at time of release % to be in treatment											
	5. Treatili Status		76 at time of fele	within 30 days								
				following release								
	Percent of people leaving prison			g								
	diagnosed to have health and mental	Alcohol/Drug										
	illness problems and percent who are	addiction	%	%								
	receiving treatment in the community											
		Communicable										
		Disease	%	%								
		Mental										
		Illness	%	%								
	4. Employment											
	Percent employed at 30, 60, 90 day		30 days	%								
	intervals as evidenced by a W-2 form		60 days	%								
			90 days	%								
	Percent who maintain employment in the			%								
	same trade or profession for at least one year			%								
	same trade or profession for at least one year											
	Percent who are working in jobs where health			%								
	benefits are provided			/0								
	benenis are provided											
	January 8, 2003 Doing Good Planning Meeting											
	Junuary 0, 2000	Doing Obou Fiaming	needing		52							

5. Restorative Responsibilities					
Percent who have fulfilled restitution and		Restitution		%	
court-ordered community service	Community s	service	%		
responsibilities					
6. Recidivism					
Percent who are cited by parole for		Parole violation	%		
violations and percent who are charged		Misdemeanor offenses		%	
by a prosecutor for misdemeanor and		Felony offenses	%		
felony offenses					
Percent returned to prison for violations		Returned on violations		%	
and convictions of new crimes	Returned on 1				
		convictions		%	
7. Family Relationships					
Percent who report and are confirmed		30 days		%	
by family members to be in positive		90 days		%	
family relationships		180 days		%	
8. Civic Engagement					
Percent who have a verified relationship		30 days		%	
with a faith-based and/or community		90 days		%	
organization and percent who vote		180 days		%	
(where allowed) in local, state, and					
federal elections	Active voters		%		
		(where allowed)			
9. Community Participation					
Total number of community members		Volunteers	hrs value \$		
working in volunteer and service roles					
and value of that volunteerism and	Service				
service to the community		participants	hrs value \$	_	
January 8, 2003		Good Planning Meeting			53