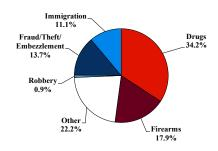
District at a Glance

Western District of Wisconsin

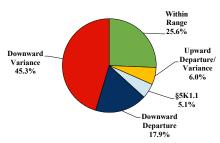
Fiscal Year 2024



Type of Crime

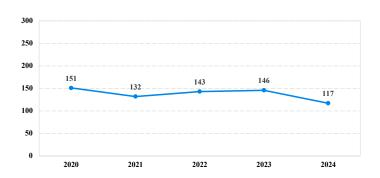


Sentence Imposed Relative to the Guideline Range

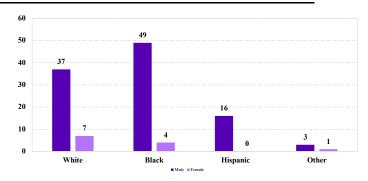


SENTENCING INFORMATION BY TYPE OF CRIME

Number of Sentenced Individuals Over Time



Race and Gender



Citizenship, Guilty Pleas, and Trials



			Drug		Fraud/Theft	Piea Inai		Money	
_	TOTAL	Immigration	Trafficking	Firearms	/Embezzle	Robbery	Child Porn	Laundering	All Other
	117	13	40	21	16	1	2	5	19
Mean Sentence (months)	53	14	72	50	15			50	63
Median Sentence (months)	48	12	72	51	12			48	24
IMPRISONMENT									
Total Receiving Imprisonment	105	13	39	20	9	1	2	5	16
Prison Only	105	13	39	20	9	1	2	5	16
Up to 12 Months	9	6	1	0	0	0	0	0	2
13 to 60 Months	56	7	14	15	9	0	1	3	7
61 to 120 Months	31	0	20	5	0	1	0	2	3
Over 120 Months	9	0	4	0	0	0	1	0	4
Prison and Alternatives	0	0	0	0	0	0	0	0	0
PROBATION									
Total Receiving Probation	11	0	1	1	6	0	0	0	3
Probation Only	11	0	1	1	6	0	0	0	3
Probation and Alternatives	0	0	0	0	0	0	0	0	0
FINE ONLY	1	0	0	0	1	0	0	0	0

Cases with indeterminable sentence terms are excluded from the calculation of the Mean Sentence or Median Sentence category. Sentences greater than 470 months and probation were included in the sentence average computations as 470 months and zero months, respectively. Cases in the Total Receiving Imprisonment, Total Receiving Probation, and Fine Only categories total 100 percent of all cases. Cases missing information required for a specific analysis were excluded from that analysis. Descriptions of variables used in this analysis are provided in Appendix A.