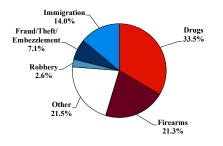
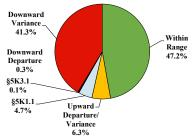
District at a Glance Western District of Oklahoma Fiscal Year 2024



Type of Crime

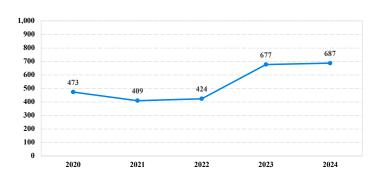


Sentence Imposed Relative to the Guideline Range

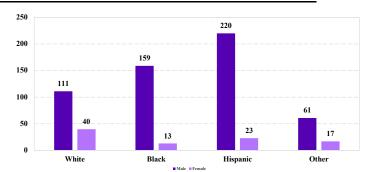


SENTENCING INFORMATION BY TYPE OF CRIME

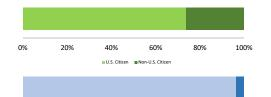
Number of Sentenced Individuals Over Time



Race and Gender



Citizenship, Guilty Pleas, and Trials



0% 20% 40% 60% 80% 100%

	TOTAL 687		Drug Trafficking 215	Firearms 146	Fraud/Theft /Embezzle 49	Plea Trial		Money	
		Immigration 96				Robbery 18	Child Porn 21	Laundering 13	All Other 129
Mean Sentence (months)	64	13	93	63	20	105	70	86	60
Median Sentence (months)	46	10	76	60	15	90	48	60	12
IMPRISONMENT									
Total Receiving Imprisonment	624	96	213	140	36	17	21	11	90
Prison Only	620	96	213	138	34	17	21	11	90
Up to 12 Months	91	53	5	4	6	0	1	0	22
13 to 60 Months	281	42	78	72	26	5	14	6	38
61 to 120 Months	154	1	82	48	1	6	4	1	11
Over 120 Months	94	0	48	14	1	6	2	4	19
Prison and Alternatives	4	0	0	2	2	0	0	0	0
PROBATION									
Total Receiving Probation	37	0	1	6	9	1	0	2	18
Probation Only	30	0	1	3	6	1	0	2	17
Probation and Alternatives	7	0	0	3	3	0	0	0	1
FINE ONLY	26	0	1	0	4	0	0	0	21

Cases with indeterminable sentence terms are excluded from the calculation of the Mean Sentence or Median Sentence category. Sentences greater than 470 months and probation were included in the sentence average computations as 470 months and zero months, respectively. Cases in the Total Receiving Imprisonment, Total Receiving Probation, and Fine Only categories total 100 percent of all cases. Cases missing information required for a specific analysis were excluded from that analysis. Descriptions of variables used in this analysis are provided in Appendix A.

SOURCE: U.S. Sentencing Commission, 2020 - 2024 Datafiles, USSCFY20 - USSCFY24.