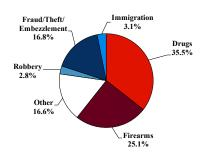
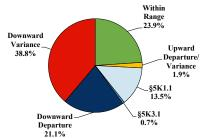
# **District at a Glance** Southern District of Ohio Fiscal Year 2024



## **Type of Crime**

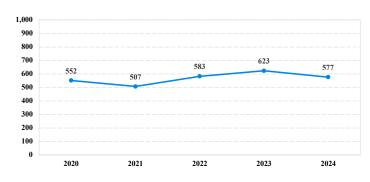


## Sentence Imposed Relative to the Guideline Range

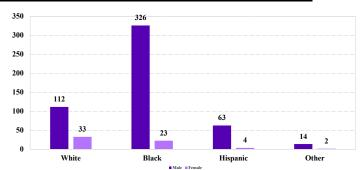


#### SENTENCING INFORMATION BY TYPE OF CRIME

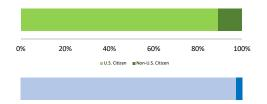
#### Number of Sentenced Individuals Over Time



#### **Race and Gender**



#### Citizenship, Guilty Pleas, and Trials



0%	20% 40%		60%	80%	100%
		- 01	- T-1-1		

	TOTAL	Immigration	Drug Trafficking	Firearms	Fraud/Theft /Embezzle	Plea Inal		Money	
						Robbery	Child Porn	Laundering	All Other
	577	18	203	145	97	16	14	24	60
Mean Sentence (months)	52	10	55	30	18	115	77	55	135
Median Sentence (months)	28	7	48	24	6	105	60	34	53
IMPRISONMENT									
<b>Total Receiving Imprisonment</b>	509	18	192	131	66	16	14	20	52
Prison Only	494	18	187	128	62	15	14	20	50
Up to 12 Months	100	13	38	23	19	0	0	1	6
13 to 60 Months	238	5	66	94	37	4	8	9	15
61 to 120 Months	106	0	71	10	6	4	4	8	3
Over 120 Months	50	0	12	1	0	7	2	2	26
Prison and Alternatives	15	0	5	3	4	1	0	0	2
PROBATION									
<b>Total Receiving Probation</b>	68	0	11	14	31	0	0	4	8
Probation Only	59	0	10	11	27	0	0	4	7
Probation and Alternatives	9	0	1	3	4	0	0	0	1
FINE ONLY	0	0	0	0	0	0	0	0	0

Cases with indeterminable sentence terms are excluded from the calculation of the Mean Sentence or Median Sentence category. Sentences greater than 470 months and probation were included in the sentence average computations as 470 months and zero months, respectively. Cases in the Total Receiving Imprisonment, Total Receiving Probation, and Fine Only categories total 100 percent of all cases. Cases missing information required for a specific analysis were excluded from that analysis. Descriptions of variables used in this analysis are provided in Appendix A.

SOURCE: U.S. Sentencing Commission, 2020 - 2024 Datafiles, USSCFY20 - USSCFY24.