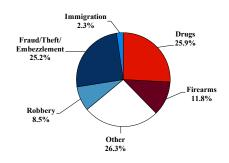
District at a Glance

Southern District of New York

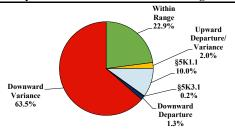
Fiscal Year 2024



Type of Crime

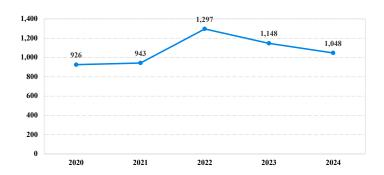


Sentence Imposed Relative to the Guideline Range

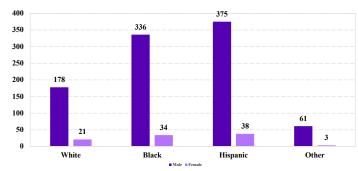


SENTENCING INFORMATION BY TYPE OF CRIME

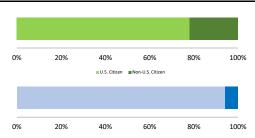
Number of Sentenced Individuals Over Time



Race and Gender



Citizenship, Guilty Pleas, and Trials



			Drug Trafficking 270	Firearms	Fraud/Theft /Embezzle 264	■ Plea ■ Irial		Money	
_	TOTAL 1,048	Immigration 24				Robbery 89	Child Porn 14	Laundering 64	All Other 199
Mean Sentence (months)	59	13	73	48	26	70	111	34	97
Median Sentence (months)	36	8	60	42	14	60	108	18	57
IMPRISONMENT									
Total Receiving Imprisonment	1,001	22	264	123	239	89	14	63	187
Prison Only	948	22	256	115	213	88	13	60	181
Up to 12 Months	174	12	25	5	70	1	0	25	36
13 to 60 Months	450	10	115	83	109	49	3	26	55
61 to 120 Months	197	0	69	24	30	25	9	5	35
Over 120 Months	127	0	47	3	4	13	1	4	55
Prison and Alternatives	53	0	8	8	26	1	1	3	6
PROBATION									
Total Receiving Probation	47	2	6	1	25	0	0	1	12
Probation Only	32	2	3	1	17	0	0	1	8
Probation and Alternatives	15	0	3	0	8	0	0	0	4
FINE ONLY	0	0	0	0	0	0	0	0	0

Cases with indeterminable sentence terms are excluded from the calculation of the Mean Sentence or Median Sentence category. Sentences greater than 470 months and probation were included in the sentence average computations as 470 months and zero months, respectively. Cases in the Total Receiving Imprisonment, Total Receiving Probation, and Fine Only categories total 100 percent of all cases. Cases missing information required for a specific analysis were excluded from that analysis. Descriptions of variables used in this analysis are provided in Appendix A.