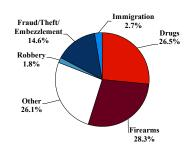
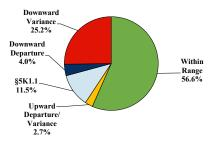
District at a Glance Western District of Michigan Fiscal Year 2024



Type of Crime

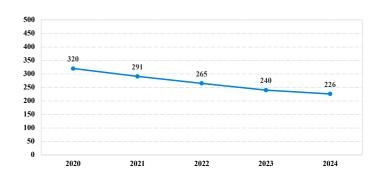


Sentence Imposed Relative to the Guideline Range

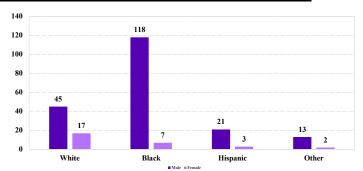


SENTENCING INFORMATION BY TYPE OF CRIME

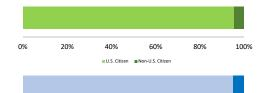
Number of Sentenced Individuals Over Time



Race and Gender



Citizenship, Guilty Pleas, and Trials



078	2078		0076	8078	10078
0%	20%	40%	60%	80%	100%

			Drug		Fraud/Theft	Plea Trial		Money	
	TOTAL	Immigration	Trafficking	Firearms	/Embezzle	Robbery	Child Porn	Laundering	All Other
	226	6	60	64	33	4	7	0	52
Mean Sentence (months)	85	15	113	61	29	65	126		122
Median Sentence (months)	60	15	86	57	9	55	148		37
IMPRISONMENT									
Total Receiving Imprisonment	202	6	60	64	22	4	7	0	39
Prison Only	198	6	59	63	21	3	7	0	39
Up to 12 Months	8	1	1	1	5	0	0	0	0
13 to 60 Months	87	5	17	37	8	2	1	0	17
61 to 120 Months	55	0	21	23	7	0	2	0	2
Over 120 Months	48	0	20	2	1	1	4	0	20
Prison and Alternatives	4	0	1	1	1	1	0	0	0
PROBATION									
Total Receiving Probation	24	0	0	0	11	0	0	0	13
Probation Only	18	0	0	0	10	0	0	0	8
Probation and Alternatives	6	0	0	0	1	0	0	0	5
FINE ONLY	0	0	0	0	0	0	0	0	0

Cases with indeterminable sentence terms are excluded from the calculation of the Mean Sentence or Median Sentence category. Sentences greater than 470 months and probation were included in the sentence average computations as 470 months and zero months, respectively. Cases in the Total Receiving Imprisonment, Total Receiving Probation, and Fine Only categories total 100 percent of all cases. Cases missing information required for a specific analysis were excluded from that analysis. Descriptions of variables used in this analysis are provided in Appendix A.

SOURCE: U.S. Sentencing Commission, 2020 - 2024 Datafiles, USSCFY20 - USSCFY24.