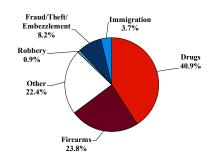
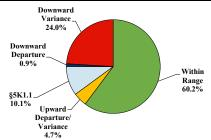
District at a Glance Middle District of Georgia Fiscal Year 2024



Type of Crime

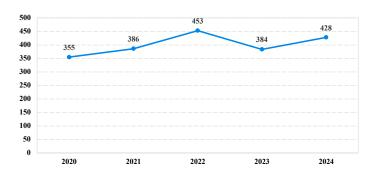


Sentence Imposed Relative to the Guideline Range

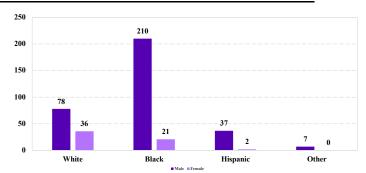


SENTENCING INFORMATION BY TYPE OF CRIME

Number of Sentenced Individuals Over Time



Race and Gender



Citizenship, Guilty Pleas, and Trials



0%	20%	40%	60%	80%	100%

			Drug Trafficking 175	Firearms 102	Fraud/Theft /Embezzle 35	Piea Triai		Money	
	TOTAL 428	Immigration 16				Robbery 4	Child Porn 8	Laundering 2	All Other 86
Mean Sentence (months)	82	18	118	74	26	61	120		49
Median Sentence (months)	57	18	100	62	24	62	103		0
IMPRISONMENT									
Total Receiving Imprisonment	361	16	168	96	29	4	8	2	38
Prison Only	361	16	168	96	29	4	8	2	38
Up to 12 Months	25	5	3	2	6	0	0	2	7
13 to 60 Months	144	10	50	43	21	2	1	0	17
61 to 120 Months	99	1	46	41	2	2	5	0	2
Over 120 Months	93	0	69	10	0	0	2	0	12
Prison and Alternatives	0	0	0	0	0	0	0	0	0
PROBATION									
Total Receiving Probation	43	0	7	6	6	0	0	0	24
Probation Only	43	0	7	6	6	0	0	0	24
Probation and Alternatives	0	0	0	0	0	0	0	0	0
FINE ONLY	24	0	0	0	0	0	0	0	24

Cases with indeterminable sentence terms are excluded from the calculation of the Mean Sentence or Median Sentence category. Sentences greater than 470 months and probation were included in the sentence average computations as 470 months and zero months, respectively. Cases in the Total Receiving Imprisonment, Total Receiving Probation, and Fine Only categories total 100 percent of all cases. Cases missing information required for a specific analysis were excluded from that analysis. Descriptions of variables used in this analysis are provided in Appendix A.

SOURCE: U.S. Sentencing Commission, 2020 - 2024 Datafiles, USSCFY20 - USSCFY24.