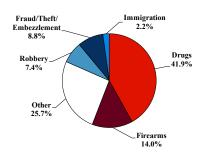
# **District at a Glance**

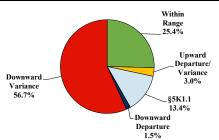
## District of Alaska Fiscal Year 2024



#### **Type of Crime**

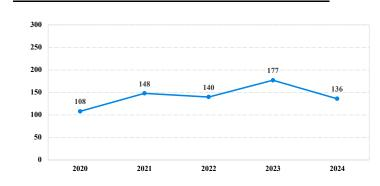


### Sentence Imposed Relative to the Guideline Range

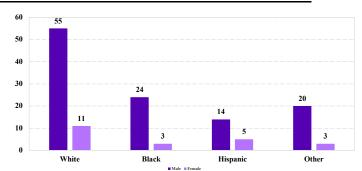


#### SENTENCING INFORMATION BY TYPE OF CRIME

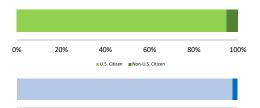
#### Number of Sentenced Individuals Over Time



#### **Race and Gender**



#### Citizenship, Guilty Pleas, and Trials



Enned	/TL-64	Ple:	a Trial	M		
0%	20%	40%	60%	80%	100%	

		Immigration	Drug Trafficking	Firearms	Fraud/Theft /Embezzle	Robbery		Money Laundering	All Other
	TOTAL						Child Porn		
	136	3	57	19	12	10	5	7	23
Mean Sentence (months)	71	13	81	43	21	67	102	90	95
Median Sentence (months)	37	12	60	36	11	77	70	78	6
IMPRISONMENT									
<b>Total Receiving Imprisonment</b>	126	3	56	19	9	10	5	7	17
Prison Only	122	3	54	19	9	10	5	7	15
Up to 12 Months	22	1	7	2	3	1	1	1	6
13 to 60 Months	51	2	21	15	5	3	1	1	3
61 to 120 Months	30	0	18	1	1	5	1	3	1
Over 120 Months	19	0	8	1	0	1	2	2	5
Prison and Alternatives	4	0	2	0	0	0	0	0	2
PROBATION									
<b>Total Receiving Probation</b>	8	0	1	0	3	0	0	0	4
Probation Only	5	0	0	0	1	0	0	0	4
Probation and Alternatives	3	0	1	0	2	0	0	0	0
FINE ONLY	2	0	0	0	0	0	0	0	2

Cases with indeterminable sentence terms are excluded from the calculation of the Mean Sentence or Median Sentence category. Sentences greater than 470 months and probation were included in the sentence average computations as 470 months and zero months, respectively. Cases in the Total Receiving Imprisonment, Total Receiving Probation, and Fine Only categories total 100 percent of all cases. Cases missing information required for a specific analysis were excluded from that analysis. Descriptions of variables used in this analysis are provided in Appendix A.

SOURCE: U.S. Sentencing Commission, 2020 - 2024 Datafiles, USSCFY20 - USSCFY24.