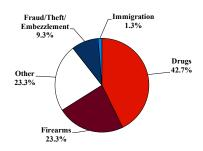
District at a Glance

Southern District of West Virginia

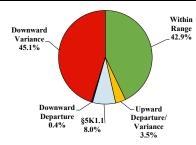
Fiscal Year 2023



Type of Crime

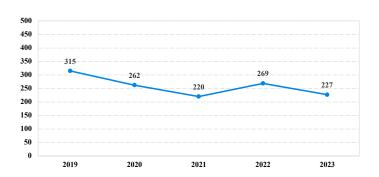


Sentence Imposed Relative to the Guideline Range

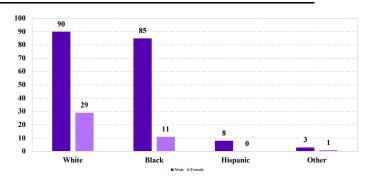


SENTENCING INFORMATION BY TYPE OF CRIME

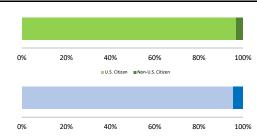
Number of Sentenced Individuals Over Time



Race and Gender



Citizenship, Guilty Pleas, and Trials



			Drug		Fraud/Theft	■ Plea ■ Trial		Money	
_	TOTAL	Immigration	Trafficking	Firearms	/Embezzle	Robbery	Child Porn	Laundering	All Other
	227	3	96	53	21	0	12	5	37
Mean Sentence (months)	63	5	77	29	9		105	73	97
Median Sentence (months)	46	3	60	24	6		88	24	51
IMPRISONMENT									
Total Receiving Imprisonment	193	3	91	39	7	0	12	5	36
Prison Only	190	3	89	38	7	0	12	5	36
Up to 12 Months	15	3	2	3	1	0	0	1	5
13 to 60 Months	97	0	42	29	6	0	2	3	15
61 to 120 Months	47	0	27	6	0	0	7	0	7
Over 120 Months	31	0	18	0	0	0	3	1	9
Prison and Alternatives	3	0	2	1	0	0	0	0	0
PROBATION									
Total Receiving Probation	34	0	5	14	14	0	0	0	1
Probation Only	20	0	2	9	9	0	0	0	0
Probation and Alternatives	14	0	3	5	5	0	0	0	1
FINE ONLY	0	0	0	0	0	0	0	0	0

Cases with indeterminable sentence terms are excluded from the calculation of the Mean Sentence or Median Sentence category. Sentences greater than 470 months and probation were included in the sentence average computations as 470 months and zero months, respectively. Cases in the Total Receiving Imprisonment, Total Receiving Probation, and Fine Only categories total 100 percent of all cases. Cases missing information required for a specific analysis were excluded from that analysis. Descriptions of variables used in this analysis are provided in Appendix A.