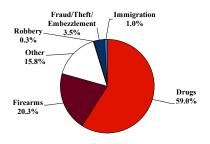
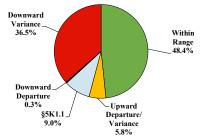
District at a Glance Northern District of West Virginia

Fiscal Year 2023

Type of Crime

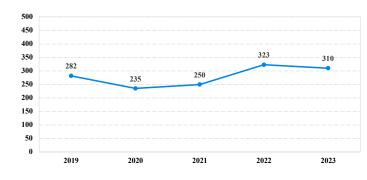


Sentence Imposed Relative to the Guideline Range

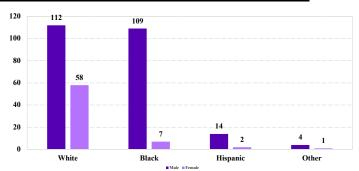


SENTENCING INFORMATION BY TYPE OF CRIME

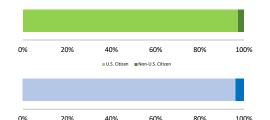
Number of Sentenced Individuals Over Time



Race and Gender



Citizenship, Guilty Pleas, and Trials



	TOTAL 310		Drug Trafficking 181	Firearms 63	Fraud/Theft /Embezzle 11	Plea Trial		Money	
		Immigration 3				Robbery 1	Child Porn 6	Laundering 1	All Other 44
Mean Sentence (months)	55	8	58	34	77		95		62
Median Sentence (months)	33	7	41	18	30		79		24
IMPRISONMENT									
Total Receiving Imprisonment	244	3	140	42	10	1	6	1	41
Prison Only	244	3	140	42	10	1	6	1	41
Up to 12 Months	31	2	12	4	2	0	0	0	11
13 to 60 Months	119	1	65	29	4	0	2	1	17
61 to 120 Months	50	0	31	7	2	0	3	0	7
Over 120 Months	44	0	32	2	2	1	1	0	6
Prison and Alternatives	0	0	0	0	0	0	0	0	0
PROBATION									
Total Receiving Probation	66	0	41	21	1	0	0	0	3
Probation Only	64	0	40	20	1	0	0	0	3
Probation and Alternatives	2	0	1	1	0	0	0	0	0
FINE ONLY	0	0	0	0	0	0	0	0	0

Cases with indeterminable sentence terms are excluded from the calculation of the Mean Sentence or Median Sentence category. Sentences greater than 470 months and probation were included in the sentence average computations as 470 months and zero months, respectively. Cases in the Total Receiving Imprisonment, Total Receiving Probation, and Fine Only categories total 100 percent of all cases. Cases missing information required for a specific analysis were excluded from that analysis. Descriptions of variables used in this analysis are provided in Appendix A.

SOURCE: U.S. Sentencing Commission, 2019 - 2023 Datafiles, USSCFY19 - USSCFY23.