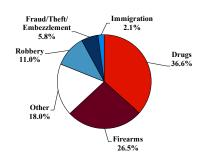
District at a Glance

Eastern District of Wisconsin

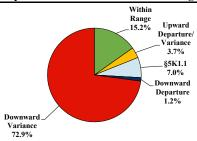
Fiscal Year 2023



Type of Crime

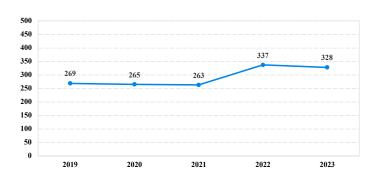


Sentence Imposed Relative to the Guideline Range

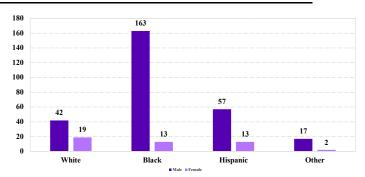


SENTENCING INFORMATION BY TYPE OF CRIME

Number of Sentenced Individuals Over Time



Race and Gender



Citizenship, Guilty Pleas, and Trials



			Drug	Drug	Fraud/Theft	1160		Money	
_	TOTAL	Immigration	Trafficking	Firearms	/Embezzle	Robbery	Child Porn	Laundering	All Other
	328	7	120	87	19	36	7	9	43
Mean Sentence (months)	51	11	58	31	16	98	105	29	53
Median Sentence (months)	35	10	42	24	14	94	108	20	24
IMPRISONMENT									
Total Receiving Imprisonment	289	7	116	68	13	36	7	8	34
Prison Only	285	7	115	67	13	36	7	8	32
Up to 12 Months	41	4	17	11	2	1	0	2	4
13 to 60 Months	140	3	54	42	11	5	3	5	17
61 to 120 Months	77	0	33	14	0	21	3	1	5
Over 120 Months	27	0	11	0	0	9	1	0	6
Prison and Alternatives	4	0	1	1	0	0	0	0	2
PROBATION									
Total Receiving Probation	38	0	4	19	6	0	0	1	8
Probation Only	31	0	4	14	6	0	0	1	6
Probation and Alternatives	7	0	0	5	0	0	0	0	2
FINE ONLY	1	0	0	0	0	0	0	0	1

Cases with indeterminable sentence terms are excluded from the calculation of the Mean Sentence or Median Sentence category. Sentences greater than 470 months and probation were included in the sentence average computations as 470 months and zero months, respectively. Cases in the Total Receiving Imprisonment, Total Receiving Probation, and Fine Only categories total 100 percent of all cases. Cases missing information required for a specific analysis were excluded from that analysis. Descriptions of variables used in this analysis are provided in Appendix A.