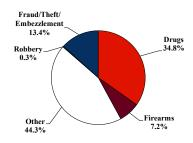
District at a Glance

Western District of Washington

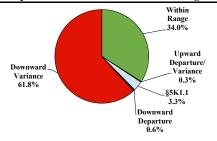
Fiscal Year 2023



Type of Crime

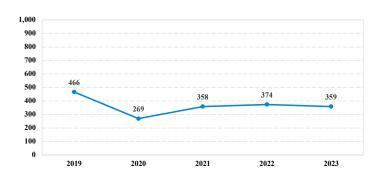


Sentence Imposed Relative to the Guideline Range

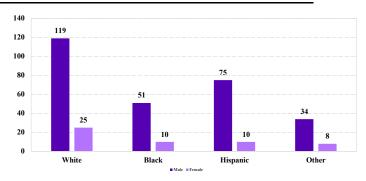


SENTENCING INFORMATION BY TYPE OF CRIME

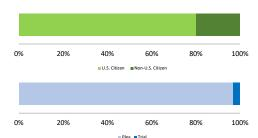
Number of Sentenced Individuals Over Time



Race and Gender



Citizenship, Guilty Pleas, and Trials



		Drug		Fraud/The	Fraud/Theft	■ Plea ■ Trial		Money	
_	TOTAL	Immigration	Trafficking	Firearms	/Embezzle	Robbery	Child Porn	Laundering	All Other
	359	0	124	26	48	1	8	17	135
Mean Sentence (months)	44		68	29	17		71	58	32
Median Sentence (months)	24		66	24	3		78	36	0
IMPRISONMENT									
Total Receiving Imprisonment	251	0	123	25	29	1	8	16	49
Prison Only	247	0	123	25	27	1	8	16	47
Up to 12 Months	22	0	3	2	7	0	1	1	8
13 to 60 Months	126	0	52	23	17	1	2	11	20
61 to 120 Months	78	0	62	0	2	0	5	1	8
Over 120 Months	21	0	6	0	1	0	0	3	11
Prison and Alternatives	4	0	0	0	2	0	0	0	2
PROBATION									
Total Receiving Probation	36	0	1	0	15	0	0	1	19
Probation Only	33	0	1	0	15	0	0	1	16
Probation and Alternatives	3	0	0	0	0	0	0	0	3
FINE ONLY	72	0	0	1	4	0	0	0	67

Cases with indeterminable sentence terms are excluded from the calculation of the Mean Sentence or Median Sentence category. Sentences greater than 470 months and probation were included in the sentence average computations as 470 months and zero months, respectively. Cases in the Total Receiving Imprisonment, Total Receiving Probation, and Fine Only categories total 100 percent of all cases. Cases missing information required for a specific analysis were excluded from that analysis. Descriptions of variables used in this analysis are provided in Appendix A.