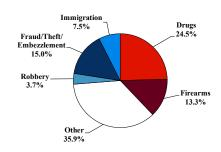
# District at a Glance

# **Eastern District of Virginia**

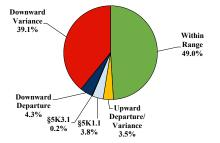
# Fiscal Year 2023



Type of Crime

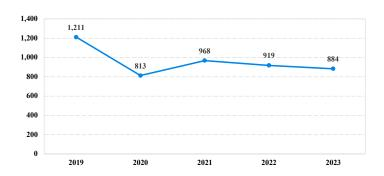


## Sentence Imposed Relative to the Guideline Range

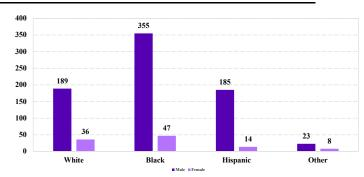


# SENTENCING INFORMATION BY TYPE OF CRIME

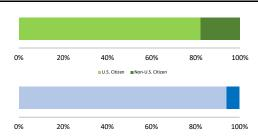
### **Number of Sentenced Individuals Over Time**



#### Race and Gender



### Citizenship, Guilty Pleas, and Trials



			Drug		Fraud/Theft	1100		Money	
_	TOTAL 884	Immigration 66	Trafficking 211	Firearms 118	/Embezzle	Robbery 33	Child Porn 56	Laundering 18	All Other 249
Mean Sentence (months)	68	10	107	44	35	174	103	41	61
Median Sentence (months)	36	6	90	33	24	150	82	33	0
IMPRISONMENT									
<b>Total Receiving Imprisonment</b>	730	66	210	109	102	33	56	18	136
Prison Only	720	66	207	108	99	33	55	18	134
Up to 12 Months	111	39	12	14	8	0	1	3	34
13 to 60 Months	282	27	54	65	67	4	14	12	39
61 to 120 Months	177	0	74	27	20	7	28	3	18
Over 120 Months	150	0	67	2	4	22	12	0	43
Prison and Alternatives	10	0	3	1	3	0	1	0	2
PROBATION									
<b>Total Receiving Probation</b>	124	0	1	9	27	0	0	0	87
Probation Only	110	0	0	5	21	0	0	0	84
Probation and Alternatives	14	0	1	4	6	0	0	0	3
FINE ONLY	30	0	0	0	4	0	0	0	26

Cases with indeterminable sentence terms are excluded from the calculation of the Mean Sentence or Median Sentence category. Sentences greater than 470 months and probation were included in the sentence average computations as 470 months and zero months, respectively. Cases in the Total Receiving Imprisonment, Total Receiving Probation, and Fine Only categories total 100 percent of all cases. Cases missing information required for a specific analysis were excluded from that analysis. Descriptions of variables used in this analysis are provided in Appendix A.