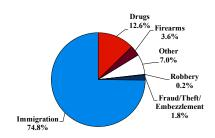
District at a Glance

Western District of Texas

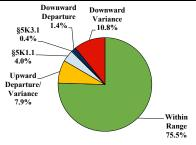
Fiscal Year 2023



Type of Crime

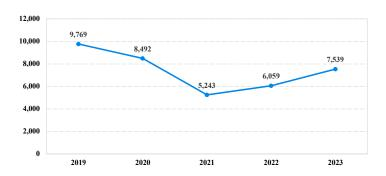


Sentence Imposed Relative to the Guideline Range

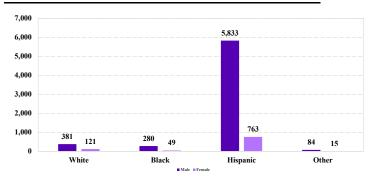


SENTENCING INFORMATION BY TYPE OF CRIME

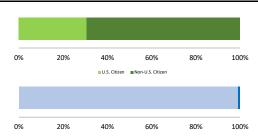
Number of Sentenced Individuals Over Time



Race and Gender



Citizenship, Guilty Pleas, and Trials



			Drug		Fraud/Theft	■ Plea ■ Trial		Money	
	TOTAL	Immigration	Trafficking	Firearms	/Embezzle	Robbery	Child Porn	Laundering	All Other
	7,539	5,640	948	269	138	15	44	47	438
Mean Sentence (months)	26	14	87	46	16	63	122	38	34
Median Sentence (months)	12	10	63	37	4	60	99	12	8
IMPRISONMENT									
Total Receiving Imprisonment	7,181	5,417	934	251	98	14	43	38	386
Prison Only	6,989	5,314	876	240	96	14	43	36	370
Up to 12 Months	3,157	2,781	42	17	58	0	0	11	248
13 to 60 Months	3,172	2,480	383	170	31	7	11	19	71
61 to 120 Months	370	46	235	41	6	6	13	3	20
Over 120 Months	289	6	216	12	1	1	19	3	31
Prison and Alternatives	192	103	58	11	2	0	0	2	16
PROBATION									
Total Receiving Probation	357	223	14	18	40	1	1	9	51
Probation Only	324	201	12	13	39	1	1	7	50
Probation and Alternatives	33	22	2	5	1	0	0	2	1
FINE ONLY	1	0	0	0	0	0	0	0	1

Cases with indeterminable sentence terms are excluded from the calculation of the Mean Sentence or Median Sentence category. Sentences greater than 470 months and probation were included in the sentence average computations as 470 months and zero months, respectively. Cases in the Total Receiving Imprisonment, Total Receiving Probation, and Fine Only categories total 100 percent of all cases. Cases missing information required for a specific analysis were excluded from that analysis. Descriptions of variables used in this analysis are provided in Appendix A.