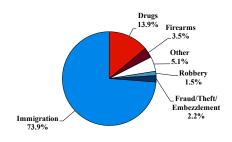
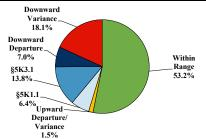
District at a Glance Southern District of Texas Fiscal Year 2023



Type of Crime

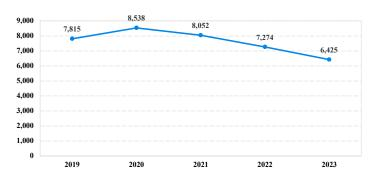


Sentence Imposed Relative to the Guideline Range

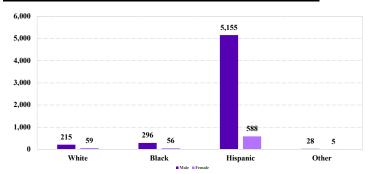


SENTENCING INFORMATION BY TYPE OF CRIME

Number of Sentenced Individuals Over Time



Race and Gender



Citizenship, Guilty Pleas, and Trials



0%	20%	40%	60%	80%	100%	
		Plea	Trial			

	TOTAL	Immigration	Drug Trafficking	Firearms	Fraud/Theft /Embezzle			Money	
						Robbery	Child Porn	Laundering	All Other
	6,425	4,745	894	225	142	94	59	57	209
Mean Sentence (months)	27	13	74	40	24	126	170	49	67
Median Sentence (months)	12	8	60	30	5	114	132	29	20
IMPRISONMENT									
Total Receiving Imprisonment	6,252	4,630	888	217	119	94	59	55	190
Prison Only	6,110	4,526	871	212	116	93	59	53	180
Up to 12 Months	2,853	2,666	38	35	58	1	2	9	44
13 to 60 Months	2,584	1,816	448	132	43	18	13	29	85
61 to 120 Months	417	42	251	38	11	34	13	9	19
Over 120 Months	256	2	134	7	4	40	31	6	32
Prison and Alternatives	142	104	17	5	3	1	0	2	10
PROBATION									
Total Receiving Probation	173	115	6	8	23	0	0	2	19
Probation Only	124	76	4	7	19	0	0	1	17
Probation and Alternatives	49	39	2	1	4	0	0	1	2
FINE ONLY	0	0	0	0	0	0	0	0	0

Cases with indeterminable sentence terms are excluded from the calculation of the Mean Sentence or Median Sentence category. Sentences greater than 470 months and probation were included in the sentence average computations as 470 months and zero months, respectively. Cases in the Total Receiving Imprisonment, Total Receiving Probation, and Fine Only categories total 100 percent of all cases. Cases missing information required for a specific analysis were excluded from that analysis. Descriptions of variables used in this analysis are provided in Appendix A.

SOURCE: U.S. Sentencing Commission, 2019 - 2023 Datafiles, USSCFY19 - USSCFY23.