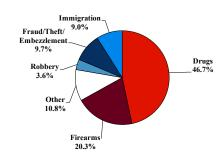
District at a Glance

Northern District of Texas

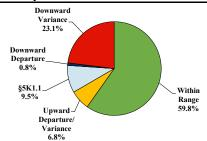
Fiscal Year 2023



Type of Crime

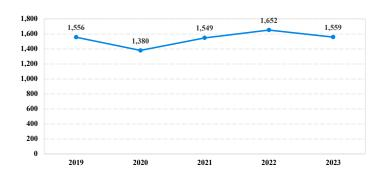


Sentence Imposed Relative to the Guideline Range

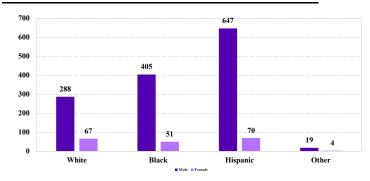


SENTENCING INFORMATION BY TYPE OF CRIME

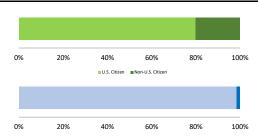
Number of Sentenced Individuals Over Time



Race and Gender



Citizenship, Guilty Pleas, and Trials



			Drug	ıg	Fraud/Theft	1160		Money	
	TOTAL 1,559	Immigration 140	Trafficking 727	Firearms 316	/Embezzle	Robbery 56	Child Porn 43	Laundering 12	All Other 114
Mean Sentence (months)	96	30	128	57	32	129	196	50	125
Median Sentence (months)	71	24	120	51	24	120	210	40	69
IMPRISONMENT									
Total Receiving Imprisonment	1,507	137	722	311	124	56	43	12	102
Prison Only	1,502	137	721	310	121	56	43	12	102
Up to 12 Months	78	29	10	7	23	1	0	0	8
13 to 60 Months	576	94	165	192	75	5	2	8	35
61 to 120 Months	415	13	221	104	17	25	8	4	23
Over 120 Months	433	1	325	7	6	25	33	0	36
Prison and Alternatives	5	0	1	1	3	0	0	0	0
PROBATION									
Total Receiving Probation	52	3	5	5	27	0	0	0	12
Probation Only	49	3	5	4	25	0	0	0	12
Probation and Alternatives	3	0	0	1	2	0	0	0	0
FINE ONLY	0	0	0	0	0	0	0	0	0

Cases with indeterminable sentence terms are excluded from the calculation of the Mean Sentence or Median Sentence category. Sentences greater than 470 months and probation were included in the sentence average computations as 470 months and zero months, respectively. Cases in the Total Receiving Imprisonment, Total Receiving Probation, and Fine Only categories total 100 percent of all cases. Cases missing information required for a specific analysis were excluded from that analysis. Descriptions of variables used in this analysis are provided in Appendix A.