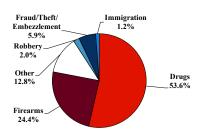
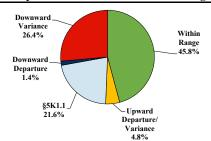
District at a Glance

Eastern District of Tennessee Fiscal Year 2023

Type of Crime

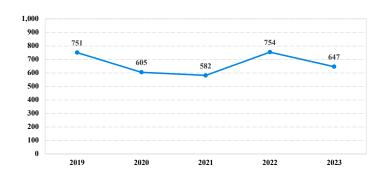


Sentence Imposed Relative to the Guideline Range

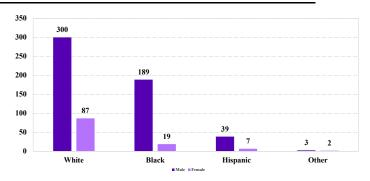


SENTENCING INFORMATION BY TYPE OF CRIME

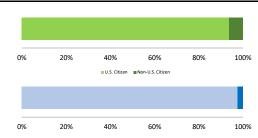
Number of Sentenced Individuals Over Time



Race and Gender



Citizenship, Guilty Pleas, and Trials



			Drug Trafficking	Firearms	Fraud/Theft /Embezzle	■ Plea ■ Irial		Money	
_	TOTAL 647	Immigration 8				Robbery 13	Child Porn 14	Laundering 25	All Other 45
Mean Sentence (months)	93	19	111	70	20	121	133	104	87
Median Sentence (months)	77	15	108	57	14	120	143	95	18
IMPRISONMENT									
Total Receiving Imprisonment	617	8	341	153	31	13	14	22	35
Prison Only	608	8	337	153	30	13	14	22	31
Up to 12 Months	20	2	5	3	8	0	0	0	2
13 to 60 Months	202	6	67	85	20	2	2	7	13
61 to 120 Months	215	0	144	50	2	5	3	7	4
Over 120 Months	171	0	121	15	0	6	9	8	12
Prison and Alternatives	9	0	4	0	1	0	0	0	4
PROBATION									
Total Receiving Probation	28	0	5	5	7	0	0	3	8
Probation Only	19	0	2	4	6	0	0	1	6
Probation and Alternatives	9	0	3	1	1	0	0	2	2
FINE ONLY	2	0	0	0	0	0	0	0	2

Cases with indeterminable sentence terms are excluded from the calculation of the Mean Sentence or Median Sentence category. Sentences greater than 470 months and probation were included in the sentence average computations as 470 months and zero months, respectively. Cases in the Total Receiving Imprisonment, Total Receiving Probation, and Fine Only categories total 100 percent of all cases. Cases missing information required for a specific analysis were excluded from that analysis. Descriptions of variables used in this analysis are provided in Appendix A.