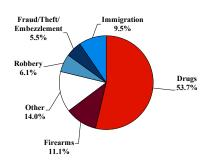
District at a Glance

Puerto Rico

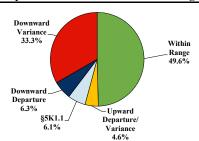
Fiscal Year 2023



Type of Crime

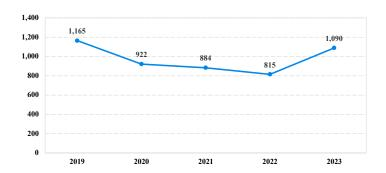


Sentence Imposed Relative to the Guideline Range

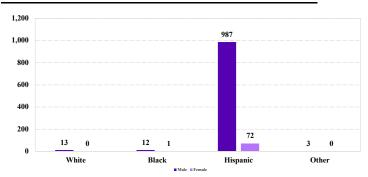


SENTENCING INFORMATION BY TYPE OF CRIME

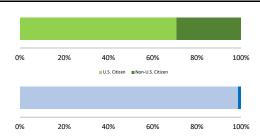
Number of Sentenced Individuals Over Time



Race and Gender



Citizenship, Guilty Pleas, and Trials



			Drug		Fraud/Theft	1160		Money	
_	TOTAL	Immigration	Trafficking	Firearms	/Embezzle	Robbery	Child Porn	Laundering	All Other
	1,090	104	585	121	60	67	11	31	111
Mean Sentence (months)	67	9	78	42	8	124	51	56	93
Median Sentence (months)	60	9	73	37	0	120	60	36	33
IMPRISONMENT									
Total Receiving Imprisonment	1,003	99	574	117	17	67	10	28	91
Prison Only	995	99	570	116	17	66	10	28	89
Up to 12 Months	112	63	18	6	4	0	1	3	17
13 to 60 Months	373	36	182	95	12	7	5	14	22
61 to 120 Months	386	0	312	13	1	29	4	7	20
Over 120 Months	124	0	58	2	0	30	0	4	30
Prison and Alternatives	8	0	4	1	0	1	0	0	2
PROBATION									
Total Receiving Probation	86	5	11	4	42	0	1	3	20
Probation Only	82	5	11	4	42	0	1	2	17
Probation and Alternatives	4	0	0	0	0	0	0	1	3
FINE ONLY	1	0	0	0	1	0	0	0	0

Cases with indeterminable sentence terms are excluded from the calculation of the Mean Sentence or Median Sentence category. Sentences greater than 470 months and probation were included in the sentence average computations as 470 months and zero months, respectively. Cases in the Total Receiving Imprisonment, Total Receiving Probation, and Fine Only categories total 100 percent of all cases. Cases missing information required for a specific analysis were excluded from that analysis. Descriptions of variables used in this analysis are provided in Appendix A.