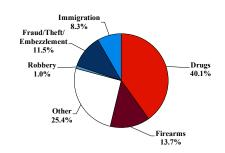
District at a Glance

Middle District of Pennsylvania

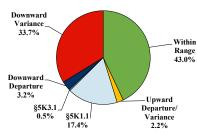
Fiscal Year 2023



Type of Crime

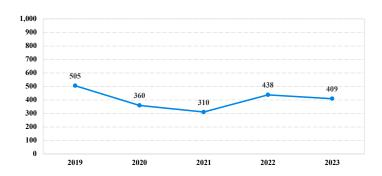


Sentence Imposed Relative to the Guideline Range

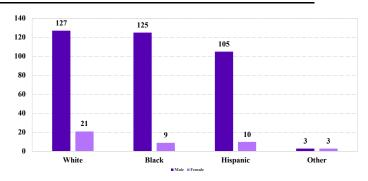


SENTENCING INFORMATION BY TYPE OF CRIME

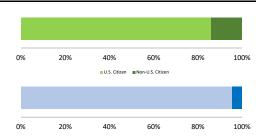
Number of Sentenced Individuals Over Time



Race and Gender



Citizenship, Guilty Pleas, and Trials



			Drug Trafficking 163	Firearms 56	Fraud/Theft /Embezzle 47	Piea Inai		Money	
_	TOTAL 409	Immigration 34				Robbery 4	Child Porn 12	Laundering 5	All Other 88
Mean Sentence (months)	66	5	92	45	19	59	147	25	72
Median Sentence (months)	37	0	65	39	12	62	136	24	12
IMPRISONMENT									
Total Receiving Imprisonment	373	34	161	48	33	4	12	4	77
Prison Only	370	34	161	47	33	4	12	4	75
Up to 12 Months	82	28	11	4	9	0	0	0	30
13 to 60 Months	151	6	65	29	23	2	3	4	19
61 to 120 Months	78	0	50	11	0	2	3	0	12
Over 120 Months	59	0	35	3	1	0	6	0	14
Prison and Alternatives	3	0	0	1	0	0	0	0	2
PROBATION									
Total Receiving Probation	35	0	2	8	14	0	0	1	10
Probation Only	28	0	1	7	10	0	0	0	10
Probation and Alternatives	7	0	1	1	4	0	0	1	0
FINE ONLY	1	0	0	0	0	0	0	0	1

Cases with indeterminable sentence terms are excluded from the calculation of the Mean Sentence or Median Sentence category. Sentences greater than 470 months and probation were included in the sentence average computations as 470 months and zero months, respectively. Cases in the Total Receiving Imprisonment, Total Receiving Probation, and Fine Only categories total 100 percent of all cases. Cases missing information required for a specific analysis were excluded from that analysis. Descriptions of variables used in this analysis are provided in Appendix A.