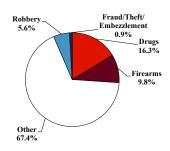
# District at a Glance

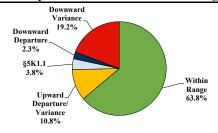
## **Eastern District of Oklahoma**

### Fiscal Year 2023

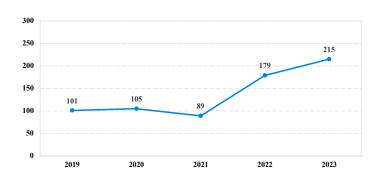
#### Type of Crime



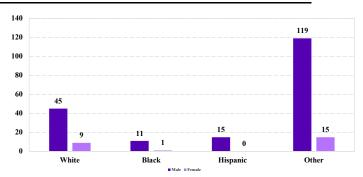
#### Sentence Imposed Relative to the Guideline Range



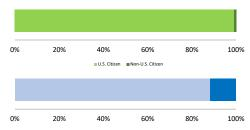
#### **Number of Sentenced Individuals Over Time**



#### Race and Gender



#### Citizenship, Guilty Pleas, and Trials



#### SENTENCING INFORMATION BY TYPE OF CRIME

		or entivie	Drug		Fraud/Theft	■ Plea ■ Trial		Money	
_	TOTAL 215	Immigration 0		Firearms 21	/Embezzle	Robbery 12	Child Porn 5	Laundering 0	All Other 140
Mean Sentence (months)	134		141	69		63	109		150
Median Sentence (months)	87		120	60		53	120		87
IMPRISONMENT									
<b>Total Receiving Imprisonment</b>	210	0	33	21	1	12	5	0	138
Prison Only	209	0	33	21	1	12	5	0	137
Up to 12 Months	9	0	1	0	0	0	0	0	8
13 to 60 Months	75	0	6	12	1	7	1	0	48
61 to 120 Months	49	0	10	8	0	4	3	0	24
Over 120 Months	76	0	16	1	0	1	1	0	57
Prison and Alternatives	1	0	0	0	0	0	0	0	1
PROBATION									
<b>Total Receiving Probation</b>	5	0	2	0	1	0	0	0	2
Probation Only	4	0	1	0	1	0	0	0	2
Probation and Alternatives	1	0	1	0	0	0	0	0	0
FINE ONLY	0	0	0	0	0	0	0	0	0

Cases with indeterminable sentence terms are excluded from the calculation of the Mean Sentence or Median Sentence category. Sentences greater than 470 months and probation were included in the sentence average computations as 470 months and zero months, respectively. Cases in the Total Receiving Imprisonment, Total Receiving Probation, and Fine Only categories total 100 percent of all cases. Cases missing information required for a specific analysis were excluded from that analysis. Descriptions of variables used in this analysis are provided in Appendix A.