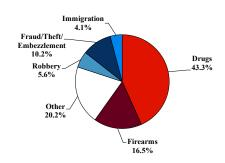
District at a Glance

Western District of New York

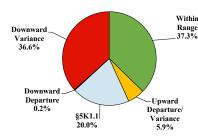
Fiscal Year 2023



Type of Crime

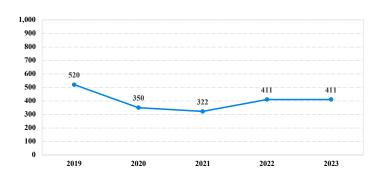


Sentence Imposed Relative to the Guideline Range

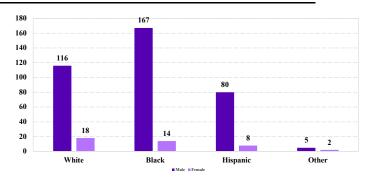


SENTENCING INFORMATION BY TYPE OF CRIME

Number of Sentenced Individuals Over Time



Race and Gender



Citizenship, Guilty Pleas, and Trials



			Drug		Fraud/Theft	■ Plea ■ Irial		Money	
	TOTAL	Immigration	Trafficking	Firearms	/Embezzle	Robbery	Child Porn	Laundering	All Other
	411	17	175	68	42	23	22	3	61
Mean Sentence (months)	63	7	70	47	18	75	88	59	94
Median Sentence (months)	41	3	60	45	0	72	69	57	30
IMPRISONMENT									
Total Receiving Imprisonment	381	16	172	66	29	23	22	2	51
Prison Only	373	16	167	65	29	23	22	2	49
Up to 12 Months	65	13	18	3	15	2	2	0	12
13 to 60 Months	164	3	70	48	12	8	8	1	14
61 to 120 Months	86	0	49	12	1	9	9	0	6
Over 120 Months	58	0	30	2	1	4	3	1	17
Prison and Alternatives	8	0	5	1	0	0	0	0	2
PROBATION									
Total Receiving Probation	26	1	3	2	9	0	0	1	10
Probation Only	22	1	1	1	9	0	0	1	9
Probation and Alternatives	4	0	2	1	0	0	0	0	1
FINE ONLY	4	0	0	0	4	0	0	0	0

Cases with indeterminable sentence terms are excluded from the calculation of the Mean Sentence or Median Sentence category. Sentences greater than 470 months and probation were included in the sentence average computations as 470 months and zero months, respectively. Cases in the Total Receiving Imprisonment, Total Receiving Probation, and Fine Only categories total 100 percent of all cases. Cases missing information required for a specific analysis were excluded from that analysis. Descriptions of variables used in this analysis are provided in Appendix A.