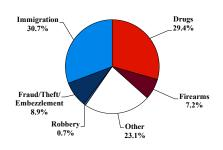
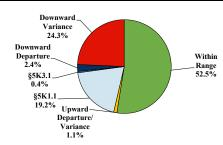
District at a Glance

Northern District of New York Fiscal Year 2023

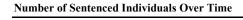
Type of Crime

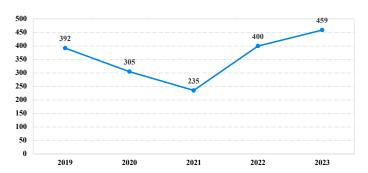


Sentence Imposed Relative to the Guideline Range

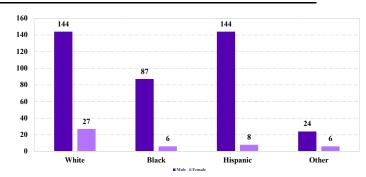


SENTENCING INFORMATION BY TYPE OF CRIME





Race and Gender



Citizenship, Guilty Pleas, and Trials



			Drug		Fraud/Theft	1160		Money	
	TOTAL 459	Immigration 141	Trafficking 133	Firearms 33	/Embezzle	Robbery 3	Child Porn 29	Laundering 5	All Other
Mean Sentence (months)	46	7	68	37	18	114	124	2	66
Median Sentence (months)	16	4	64	30	12	54	120	0	12
IMPRISONMENT									
Total Receiving Imprisonment	405	140	127	31	25	3	29	3	47
Prison Only	404	140	126	31	25	3	29	3	47
Up to 12 Months	145	108	15	3	5	0	0	3	11
13 to 60 Months	128	32	38	22	18	2	2	0	14
61 to 120 Months	83	0	52	6	2	0	15	0	8
Over 120 Months	48	0	21	0	0	1	12	0	14
Prison and Alternatives	1	0	1	0	0	0	0	0	0
PROBATION									
Total Receiving Probation	45	1	6	2	14	0	0	2	20
Probation Only	42	1	5	2	13	0	0	2	19
Probation and Alternatives	3	0	1	0	1	0	0	0	1
FINE ONLY	9	0	0	0	2	0	0	0	7

Cases with indeterminable sentence terms are excluded from the calculation of the Mean Sentence or Median Sentence category. Sentences greater than 470 months and probation were included in the sentence average computations as 470 months and zero months, respectively. Cases in the Total Receiving Imprisonment, Total Receiving Probation, and Fine Only categories total 100 percent of all cases. Cases missing information required for a specific analysis were excluded from that analysis. Descriptions of variables used in this analysis are provided in Appendix A.