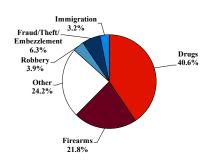
District at a Glance

Eastern District of North Carolina Number of Sentenced Individuals Over Time

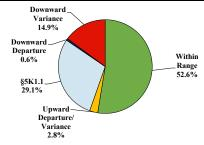
Fiscal Year 2023



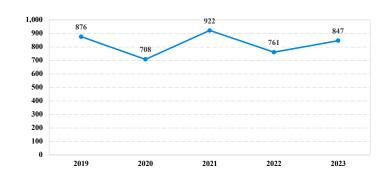
Type of Crime



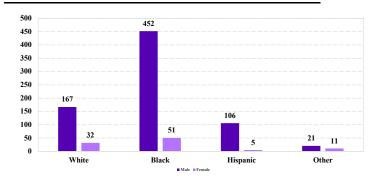
Sentence Imposed Relative to the Guideline Range



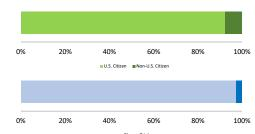
SENTENCING INFORMATION BY TYPE OF CRIME



Race and Gender



Citizenship, Guilty Pleas, and Trials



	TOTAL 847		Drug Trafficking 341	Firearms	Fraud/Theft /Embezzle	■ Plea ■ Trial		Money	
		Immigration 27				Robbery 33	Child Porn 19	Laundering 14	All Other 175
Mean Sentence (months)	79	17	106	66	30	150	162	81	43
Median Sentence (months)	60	15	93	57	12	132	121	43	0
IMPRISONMENT									
Total Receiving Imprisonment	722	25	334	179	40	33	19	13	79
Prison Only	716	25	330	178	40	33	19	13	78
Up to 12 Months	55	11	12	8	7	0	0	2	15
13 to 60 Months	253	13	90	86	28	2	1	8	25
61 to 120 Months	215	1	105	66	2	12	8	1	20
Over 120 Months	193	0	123	18	3	19	10	2	18
Prison and Alternatives	6	0	4	1	0	0	0	0	1
PROBATION									
Total Receiving Probation	120	2	7	6	12	0	0	1	92
Probation Only	106	2	4	3	7	0	0	1	89
Probation and Alternatives	14	0	3	3	5	0	0	0	3
FINE ONLY	5	0	0	0	1	0	0	0	4

Cases with indeterminable sentence terms are excluded from the calculation of the Mean Sentence or Median Sentence category. Sentences greater than 470 months and probation were included in the sentence average computations as 470 months and zero months, respectively. Cases in the Total Receiving Imprisonment, Total Receiving Probation, and Fine Only categories total 100 percent of all cases. Cases missing information required for a specific analysis were excluded from that analysis. Descriptions of variables used in this analysis are provided in Appendix A.