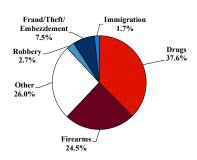
District at a Glance

Western District of Missouri

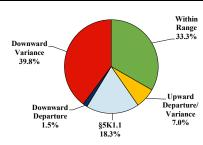
Fiscal Year 2023



Type of Crime

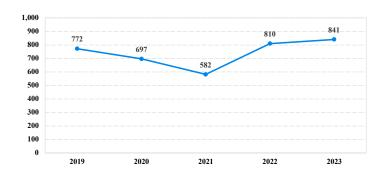


Sentence Imposed Relative to the Guideline Range

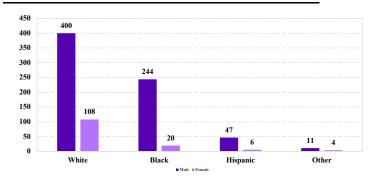


SENTENCING INFORMATION BY TYPE OF CRIME

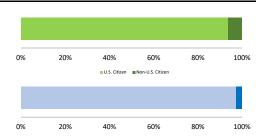
Number of Sentenced Individuals Over Time



Race and Gender



Citizenship, Guilty Pleas, and Trials



			Drug		Fraud/Theft	Piea Inai		Money	
_	TOTAL	Immigration	Trafficking	Firearms	/Embezzle	Robbery	Child Porn	Laundering	All Other
	841	14	316	206	63	23	41	71	107
Mean Sentence (months)	95	15	113	63	18	129	105	144	117
Median Sentence (months)	72	13	96	57	0	108	90	120	60
IMPRISONMENT									
Total Receiving Imprisonment	769	12	302	202	29	23	40	68	93
Prison Only	762	12	299	201	29	23	40	68	90
Up to 12 Months	30	5	12	4	4	0	0	1	4
13 to 60 Months	256	7	61	110	21	5	10	8	34
61 to 120 Months	263	0	110	80	3	9	19	24	18
Over 120 Months	213	0	116	7	1	9	11	35	34
Prison and Alternatives	7	0	3	1	0	0	0	0	3
PROBATION									
Total Receiving Probation	71	2	14	4	34	0	1	3	13
Probation Only	70	2	13	4	34	0	1	3	13
Probation and Alternatives	1	0	1	0	0	0	0	0	0
FINE ONLY	1	0	0	0	0	0	0	0	1

Cases with indeterminable sentence terms are excluded from the calculation of the Mean Sentence or Median Sentence category. Sentences greater than 470 months and probation were included in the sentence average computations as 470 months and zero months, respectively. Cases in the Total Receiving Imprisonment, Total Receiving Probation, and Fine Only categories total 100 percent of all cases. Cases missing information required for a specific analysis were excluded from that analysis. Descriptions of variables used in this analysis are provided in Appendix A.