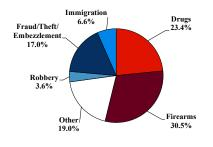
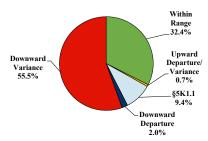
# **District at a Glance** Eastern District of Michigan Fiscal Year 2023



### **Type of Crime**

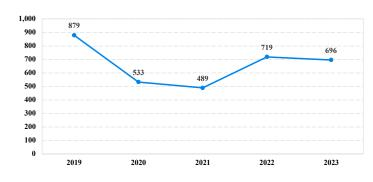


## Sentence Imposed Relative to the Guideline Range

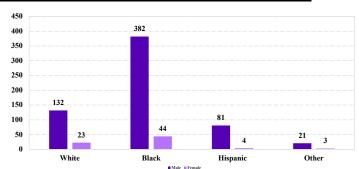


### SENTENCING INFORMATION BY TYPE OF CRIME

## Number of Sentenced Individuals Over Time



#### **Race and Gender**



### Citizenship, Guilty Pleas, and Trials



0% 20% 40% 60% 80% 100%	Frond	/TL-64	Ple	a 📕 Trial		Monov		
	0%	20%	40%	60%	80%	100%		

			Drug Trafficking	Firearms	Fraud/Theft /Embezzle			Money	
	TOTAL	Immigration				Robbery	<b>Child Porn</b>	Laundering	All Other
	696	46	162	212	118	25	20	11	102
Mean Sentence (months)	61	7	77	41	20	137	110	103	118
Median Sentence (months)	36	5	60	36	12	138	120	65	62
IMPRISONMENT									
<b>Total Receiving Imprisonment</b>	659	45	158	205	101	25	19	11	95
Prison Only	647	44	156	202	99	25	19	10	92
Up to 12 Months	125	37	13	15	38	0	0	0	22
13 to 60 Months	305	7	67	146	53	6	2	4	20
61 to 120 Months	129	0	52	39	8	5	12	2	11
Over 120 Months	88	0	24	2	0	14	5	4	39
Prison and Alternatives	12	1	2	3	2	0	0	1	3
PROBATION									
<b>Total Receiving Probation</b>	36	1	4	7	16	0	1	0	7
Probation Only	29	1	3	6	12	0	1	0	6
Probation and Alternatives	7	0	1	1	4	0	0	0	1
FINE ONLY	1	0	0	0	1	0	0	0	0

n.....

Cases with indeterminable sentence terms are excluded from the calculation of the Mean Sentence or Median Sentence category. Sentences greater than 470 months and probation were included in the sentence average computations as 470 months and zero months, respectively. Cases in the Total Receiving Imprisonment, Total Receiving Probation, and Fine Only categories total 100 percent of all cases. Cases missing information required for a specific analysis were excluded from that analysis. Descriptions of variables used in this analysis are provided in Appendix A.

SOURCE: U.S. Sentencing Commission, 2019 - 2023 Datafiles, USSCFY19 - USSCFY23.