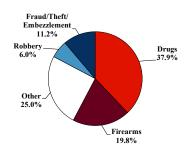
District at a Glance

District of Maine

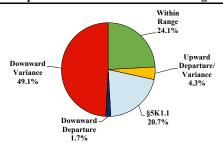
Fiscal Year 2023



Type of Crime

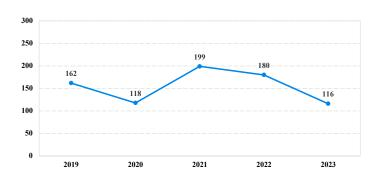


Sentence Imposed Relative to the Guideline Range

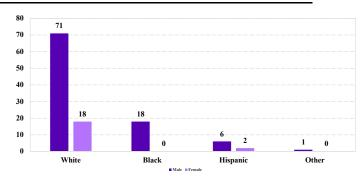


SENTENCING INFORMATION BY TYPE OF CRIME

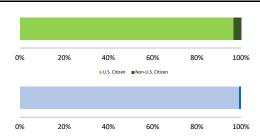
Number of Sentenced Individuals Over Time



Race and Gender



Citizenship, Guilty Pleas, and Trials



			Drug		Fraud/Theft	■ Plea ■ Trial		Money	
_	TOTAL	Immigration	Trafficking	Firearms	/Embezzle	Robbery	Child Porn	Laundering	All Other
	116	0	44	23	13	7	10	2	17
Mean Sentence (months)	49		56	30	21	109	57		54
Median Sentence (months)	33		45	24	16	115	57		21
IMPRISONMENT									
Total Receiving Imprisonment	100	0	41	19	9	7	10	0	14
Prison Only	98	0	41	19	8	7	10	0	13
Up to 12 Months	10	0	5	2	1	0	0	0	2
13 to 60 Months	58	0	23	14	6	1	6	0	8
61 to 120 Months	20	0	8	3	1	4	3	0	1
Over 120 Months	10	0	5	0	0	2	1	0	2
Prison and Alternatives	2	0	0	0	1	0	0	0	1
PROBATION									
Total Receiving Probation	16	0	3	4	4	0	0	2	3
Probation Only	16	0	3	4	4	0	0	2	3
Probation and Alternatives	0	0	0	0	0	0	0	0	0
FINE ONLY	0	0	0	0	0	0	0	0	0

Cases with indeterminable sentence terms are excluded from the calculation of the Mean Sentence or Median Sentence category. Sentences greater than 470 months and probation were included in the sentence average computations as 470 months and zero months, respectively. Cases in the Total Receiving Imprisonment, Total Receiving Probation, and Fine Only categories total 100 percent of all cases. Cases missing information required for a specific analysis were excluded from that analysis. Descriptions of variables used in this analysis are provided in Appendix A.