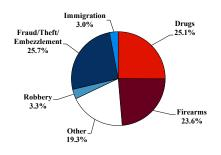
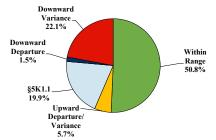
District at a Glance Eastern District of Louisiana Fiscal Year 2023



Type of Crime

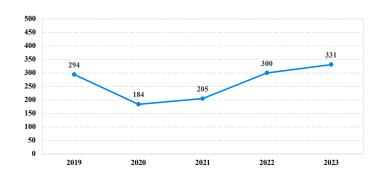


Sentence Imposed Relative to the Guideline Range

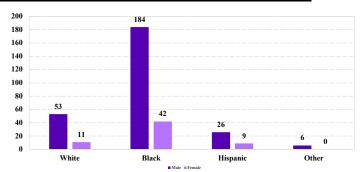


SENTENCING INFORMATION BY TYPE OF CRIME

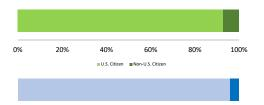
Number of Sentenced Individuals Over Time



Race and Gender



Citizenship, Guilty Pleas, and Trials



0%	20%	40%	60%	80%	100%

		Immigration	Drug Trafficking	Firearms	Fraud/Theft /Embezzle			Money	
	TOTAL					Robbery	Child Porn	Laundering	All Other
	331	10	83	78	85	11	3	2	59
Mean Sentence (months)	76	10	93	81	14	233	69		120
Median Sentence (months)	42	10	87	70	0	168	60		24
IMPRISONMENT									
Total Receiving Imprisonment	260	9	82	77	36	11	3	2	40
Prison Only	257	9	82	77	35	11	3	2	38
Up to 12 Months	23	6	4	3	6	0	0	0	4
13 to 60 Months	101	3	25	32	27	0	2	1	11
61 to 120 Months	69	0	30	30	1	2	1	1	4
Over 120 Months	64	0	23	12	1	9	0	0	19
Prison and Alternatives	3	0	0	0	1	0	0	0	2
PROBATION									
Total Receiving Probation	71	1	1	1	49	0	0	0	19
Probation Only	66	0	0	0	47	0	0	0	19
Probation and Alternatives	5	1	1	1	2	0	0	0	0
FINE ONLY	0	0	0	0	0	0	0	0	0

Cases with indeterminable sentence terms are excluded from the calculation of the Mean Sentence or Median Sentence category. Sentences greater than 470 months and probation were included in the sentence average computations as 470 months and zero months, respectively. Cases in the Total Receiving Imprisonment, Total Receiving Probation, and Fine Only categories total 100 percent of all cases. Cases missing information required for a specific analysis were excluded from that analysis. Descriptions of variables used in this analysis are provided in Appendix A.

SOURCE: U.S. Sentencing Commission, 2019 - 2023 Datafiles, USSCFY19 - USSCFY23.