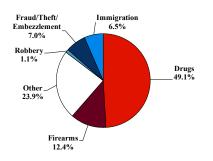
District at a Glance

Eastern District of Kentucky

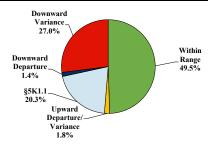
Fiscal Year 2023



Type of Crime

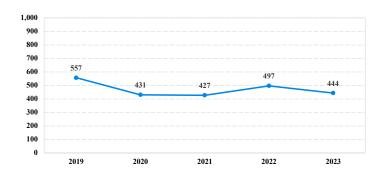


Sentence Imposed Relative to the Guideline Range

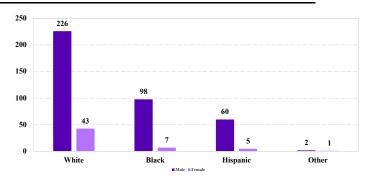


SENTENCING INFORMATION BY TYPE OF CRIME

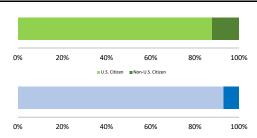
Number of Sentenced Individuals Over Time



Race and Gender



Citizenship, Guilty Pleas, and Trials



			Drug		Fraud/Theft	■ Plea ■ Trial		Money	
_	TOTAL	Immigration	Trafficking	Firearms	/Embezzle	Robbery	Child Porn	Laundering	All Other
	444	29	218	55	31	5	7	33	66
Mean Sentence (months)	108	16	123	69	23	108	172	111	162
Median Sentence (months)	78	12	108	60	18	80	180	78	71
IMPRISONMENT									
Total Receiving Imprisonment	430	29	216	54	26	5	7	32	61
Prison Only	420	29	212	54	23	5	7	32	58
Up to 12 Months	36	15	6	1	6	0	0	0	8
13 to 60 Months	122	12	42	28	16	0	0	8	16
61 to 120 Months	135	2	84	21	1	3	1	17	6
Over 120 Months	127	0	80	4	0	2	6	7	28
Prison and Alternatives	10	0	4	0	3	0	0	0	3
PROBATION									
Total Receiving Probation	14	0	2	1	5	0	0	1	5
Probation Only	8	0	2	0	3	0	0	1	2
Probation and Alternatives	6	0	0	1	2	0	0	0	3
FINE ONLY	0	0	0	0	0	0	0	0	0

Cases with indeterminable sentence terms are excluded from the calculation of the Mean Sentence or Median Sentence category. Sentences greater than 470 months and probation were included in the sentence average computations as 470 months and zero months, respectively. Cases in the Total Receiving Imprisonment, Total Receiving Probation, and Fine Only categories total 100 percent of all cases. Cases missing information required for a specific analysis were excluded from that analysis. Descriptions of variables used in this analysis are provided in Appendix A.