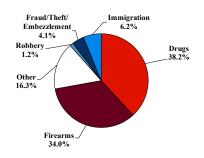
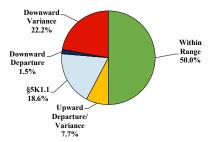
District at a Glance Northern District of Iowa Fiscal Year 2023



Type of Crime

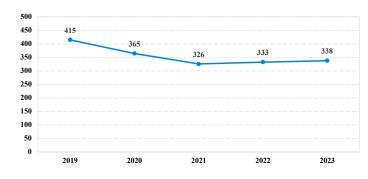


Sentence Imposed Relative to the Guideline Range

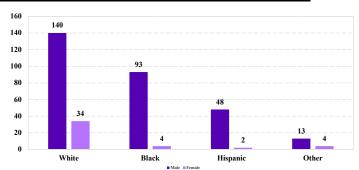


SENTENCING INFORMATION BY TYPE OF CRIME

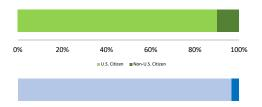
Number of Sentenced Individuals Over Time



Race and Gender



Citizenship, Guilty Pleas, and Trials



0% 20%	40%	60%	80%	100%

			Drug		Fraud/Theft	Fied Tital		Money	
	TOTAL 338	Immigration 21	Trafficking 129	Firearms 115	/Embezzle 14	Robbery 4	Child Porn 12	Laundering 0	All Other 43
Mean Sentence (months)	89	14	137	57	21	99	123		74
Median Sentence (months)	63	4	120	51	14	90	114		24
IMPRISONMENT									
Total Receiving Imprisonment	327	21	128	112	13	4	12	0	37
Prison Only	326	21	128	112	13	4	12	0	36
Up to 12 Months	36	15	0	9	5	0	0	0	7
13 to 60 Months	117	4	29	58	7	1	1	0	17
61 to 120 Months	91	2	35	41	1	2	6	0	4
Over 120 Months	82	0	64	4	0	1	5	0	8
Prison and Alternatives	1	0	0	0	0	0	0	0	1
PROBATION									
Total Receiving Probation	11	0	1	3	1	0	0	0	6
Probation Only	11	0	1	3	1	0	0	0	6
Probation and Alternatives	0	0	0	0	0	0	0	0	0
FINE ONLY	0	0	0	0	0	0	0	0	0

Cases with indeterminable sentence terms are excluded from the calculation of the Mean Sentence or Median Sentence category. Sentences greater than 470 months and probation were included in the sentence average computations as 470 months and zero months, respectively. Cases in the Total Receiving Imprisonment, Total Receiving Probation, and Fine Only categories total 100 percent of all cases. Cases missing information required for a specific analysis were excluded from that analysis. Descriptions of variables used in this analysis are provided in Appendix A.

SOURCE: U.S. Sentencing Commission, 2019 - 2023 Datafiles, USSCFY19 - USSCFY23.