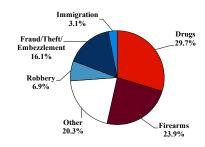
District at a Glance

Northern District of Illinois

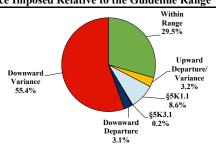
Fiscal Year 2023



Type of Crime

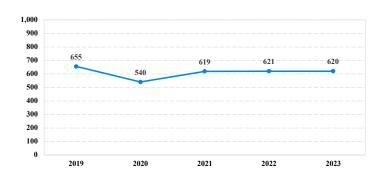


Sentence Imposed Relative to the Guideline Range

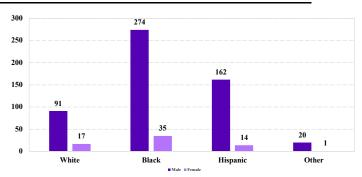


SENTENCING INFORMATION BY TYPE OF CRIME

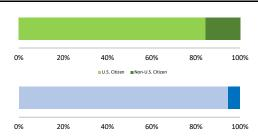
Number of Sentenced Individuals Over Time



Race and Gender



Citizenship, Guilty Pleas, and Trials



			Drug		Fraud/Theft	■ Plea ■ Irial		Money	
_	TOTAL 620	Immigration 19		Firearms 148	/Embezzle	Robbery 43	Child Porn 14	Laundering 25	All Other 87
Mean Sentence (months)	59	21	63	48	21	85	114	46	108
Median Sentence (months)	42	18	51	42	9	78	110	20	60
IMPRISONMENT									
Total Receiving Imprisonment	564	16	180	138	78	43	14	21	74
Prison Only	555	16	175	137	76	43	14	20	74
Up to 12 Months	74	2	17	8	28	1	1	5	12
13 to 60 Months	268	13	79	87	40	16	3	9	21
61 to 120 Months	151	1	59	40	7	19	4	5	16
Over 120 Months	62	0	20	2	1	7	6	1	25
Prison and Alternatives	9	0	5	1	2	0	0	1	0
PROBATION									
Total Receiving Probation	56	3	4	10	22	0	0	4	13
Probation Only	45	3	3	5	19	0	0	3	12
Probation and Alternatives	11	0	1	5	3	0	0	1	1
FINE ONLY	0	0	0	0	0	0	0	0	0

Cases with indeterminable sentence terms are excluded from the calculation of the Mean Sentence or Median Sentence category. Sentences greater than 470 months and probation were included in the sentence average computations as 470 months and zero months, respectively. Cases in the Total Receiving Imprisonment, Total Receiving Probation, and Fine Only categories total 100 percent of all cases. Cases missing information required for a specific analysis were excluded from that analysis. Descriptions of variables used in this analysis are provided in Appendix A.