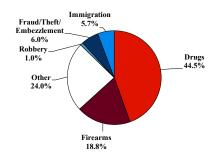
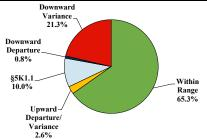
District at a Glance Middle District of Georgia Fiscal Year 2023



Type of Crime

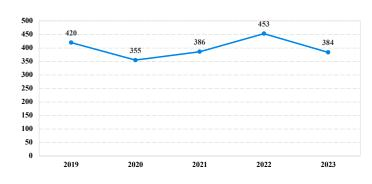


Sentence Imposed Relative to the Guideline Range

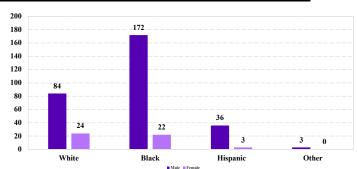


SENTENCING INFORMATION BY TYPE OF CRIME

Number of Sentenced Individuals Over Time



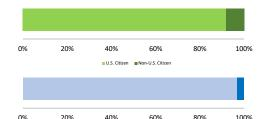
Race and Gender



Citizenship, Guilty Pleas, and Trials

0%

20%



60%

80%

40%

	TOTAL 384		Drug Trafficking 169	Firearms 72	Fraud/Theft /Embezzle 23	Plea Trial		Money	
		Immigration 22				Robbery 4	Child Porn 8	Laundering 0	All Other 86
Mean Sentence (months)	75	14	113	65	28	139	81		33
Median Sentence (months)	48	8	96	59	24	124	72		0
IMPRISONMENT									
Total Receiving Imprisonment	325	22	166	68	19	4	8	0	38
Prison Only	325	22	166	68	19	4	8	0	38
Up to 12 Months	32	14	4	1	2	0	0	0	11
13 to 60 Months	138	7	58	36	15	2	2	0	18
61 to 120 Months	88	1	48	29	2	0	5	0	3
Over 120 Months	67	0	56	2	0	2	1	0	6
Prison and Alternatives	0	0	0	0	0	0	0	0	0
PROBATION									
Total Receiving Probation	34	0	3	4	4	0	0	0	23
Probation Only	33	0	2	4	4	0	0	0	23
Probation and Alternatives	1	0	1	0	0	0	0	0	0
FINE ONLY	25	0	0	0	0	0	0	0	25

Cases with indeterminable sentence terms are excluded from the calculation of the Mean Sentence or Median Sentence category. Sentences greater than 470 months and probation were included in the sentence average computations as 470 months and zero months, respectively. Cases in the Total Receiving Imprisonment, Total Receiving Probation, and Fine Only categories total 100 percent of all cases. Cases missing information required for a specific analysis were excluded from that analysis. Descriptions of variables used in this analysis are provided in Appendix A.

SOURCE: U.S. Sentencing Commission, 2019 - 2023 Datafiles, USSCFY19 - USSCFY23.