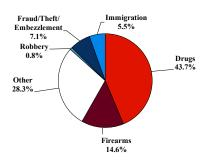
District at a Glance

Northern District of Florida

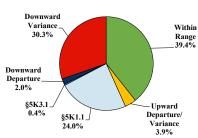
Fiscal Year 2023



Type of Crime

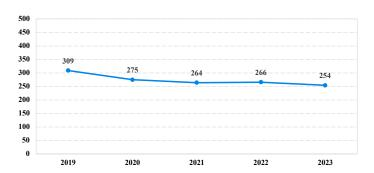


Sentence Imposed Relative to the Guideline Range

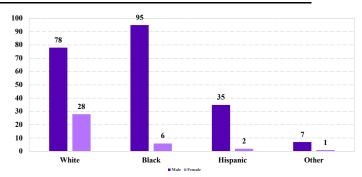


SENTENCING INFORMATION BY TYPE OF CRIME

Number of Sentenced Individuals Over Time



Race and Gender



Citizenship, Guilty Pleas, and Trials



			Drug		Fraud/Theft	1160		Money	
_	TOTAL 254	Immigration 14	Trafficking 105	Firearms 37	/Embezzle	Robbery 2	Child Porn 14	Laundering 14	All Other 50
Mean Sentence (months)	88	9	109	102	12		108	44	90
Median Sentence (months)	60	6	96	60	2		84	24	5
IMPRISONMENT									
Total Receiving Imprisonment	229	14	105	37	12	2	14	14	31
Prison Only	220	14	98	36	12	2	14	13	31
Up to 12 Months	45	10	10	1	6	0	0	5	13
13 to 60 Months	62	4	20	19	6	0	5	4	4
61 to 120 Months	47	0	31	6	0	1	6	2	1
Over 120 Months	66	0	37	10	0	1	3	2	13
Prison and Alternatives	9	0	7	1	0	0	0	1	0
PROBATION									
Total Receiving Probation	25	0	0	0	6	0	0	0	19
Probation Only	21	0	0	0	5	0	0	0	16
Probation and Alternatives	4	0	0	0	1	0	0	0	3
FINE ONLY	0	0	0	0	0	0	0	0	0

Cases with indeterminable sentence terms are excluded from the calculation of the Mean Sentence or Median Sentence category. Sentences greater than 470 months and probation were included in the sentence average computations as 470 months and zero months, respectively. Cases in the Total Receiving Imprisonment, Total Receiving Probation, and Fine Only categories total 100 percent of all cases. Cases missing information required for a specific analysis were excluded from that analysis. Descriptions of variables used in this analysis are provided in Appendix A.