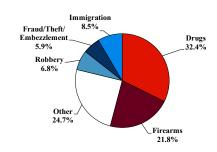
District at a Glance

District of Colorado

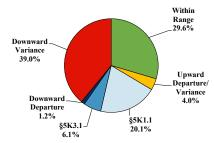
Fiscal Year 2023



Type of Crime

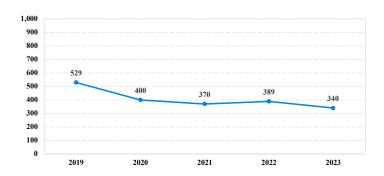


Sentence Imposed Relative to the Guideline Range

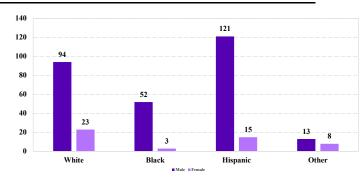


SENTENCING INFORMATION BY TYPE OF CRIME

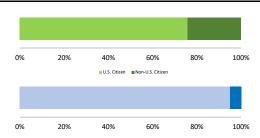
Number of Sentenced Individuals Over Time



Race and Gender



Citizenship, Guilty Pleas, and Trials



			Drug		Fraud/Theft			Money	
	TOTAL 340	Immigration 29	Trafficking 107	Firearms 74	/Embezzle	Robbery 23	Child Porn 2	Laundering 23	All Other
Mean Sentence (months)	65	19	85	56	44	118		45	57
Median Sentence (months)	41	14	66	49	24	100		32	8
IMPRISONMENT									
Total Receiving Imprisonment	299	29	101	72	16	22	2	20	37
Prison Only	293	29	99	70	15	22	2	20	36
Up to 12 Months	25	11	4	1	2	0	0	2	5
13 to 60 Months	149	18	38	45	9	5	1	13	20
61 to 120 Months	72	0	33	21	2	7	1	4	4
Over 120 Months	47	0	24	3	2	10	0	1	7
Prison and Alternatives	6	0	2	2	1	0	0	0	1
PROBATION									
Total Receiving Probation	39	0	6	2	4	1	0	3	23
Probation Only	34	0	6	2	3	1	0	3	19
Probation and Alternatives	5	0	0	0	1	0	0	0	4
FINE ONLY	2	0	0	0	0	0	0	0	2

Cases with indeterminable sentence terms are excluded from the calculation of the Mean Sentence or Median Sentence category. Sentences greater than 470 months and probation were included in the sentence average computations as 470 months and zero months, respectively. Cases in the Total Receiving Imprisonment, Total Receiving Probation, and Fine Only categories total 100 percent of all cases. Cases missing information required for a specific analysis were excluded from that analysis. Descriptions of variables used in this analysis are provided in Appendix A.