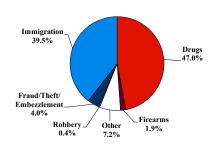
District at a Glance

Southern District of California

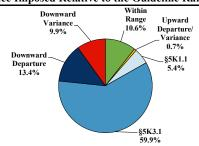
Fiscal Year 2023



Type of Crime

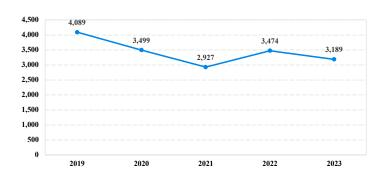


Sentence Imposed Relative to the Guideline Range

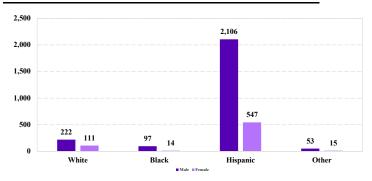


SENTENCING INFORMATION BY TYPE OF CRIME

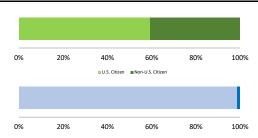
Number of Sentenced Individuals Over Time



Race and Gender



Citizenship, Guilty Pleas, and Trials



			Drug		Fraud/Theft			Money	
	TOTAL	Immigration	Trafficking	Firearms	/Embezzle	Robbery	Child Porn	Laundering	All Other
	3,189	1,261	1,491	60	129	12	12	88	136
Mean Sentence (months)	24	10	35	36	9	78	85	27	25
Median Sentence (months)	16	8	27	34	1	98	63	17	6
IMPRISONMENT									
Total Receiving Imprisonment	3,080	1,241	1,460	58	108	11	12	83	107
Prison Only	2,894	1,183	1,355	53	102	8	12	77	104
Up to 12 Months	1,015	753	94	9	74	0	0	28	57
13 to 60 Months	1,658	426	1,092	37	26	3	5	40	29
61 to 120 Months	175	3	139	6	1	3	6	7	10
Over 120 Months	46	1	30	1	1	2	1	2	8
Prison and Alternatives	186	58	105	5	6	3	0	6	3
PROBATION									
Total Receiving Probation	109	20	31	2	21	1	0	5	29
Probation Only	89	16	20	1	21	1	0	3	27
Probation and Alternatives	20	4	11	1	0	0	0	2	2
FINE ONLY	0	0	0	0	0	0	0	0	0

Cases with indeterminable sentence terms are excluded from the calculation of the Mean Sentence or Median Sentence category. Sentences greater than 470 months and probation were included in the sentence average computations as 470 months and zero months, respectively. Cases in the Total Receiving Imprisonment, Total Receiving Probation, and Fine Only categories total 100 percent of all cases. Cases missing information required for a specific analysis were excluded from that analysis. Descriptions of variables used in this analysis are provided in Appendix A.