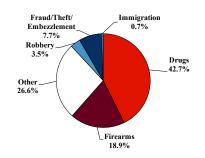
# **District at a Glance** Western District of Wisconsin

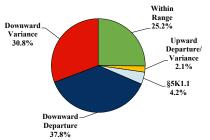
## Fiscal Year 2022



#### **Type of Crime**

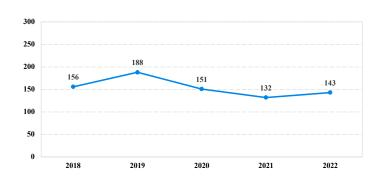


#### Sentence Imposed Relative to the Guideline Range

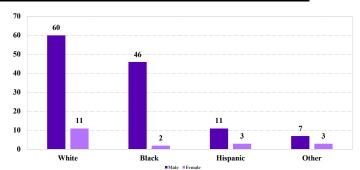


#### SENTENCING INFORMATION BY TYPE OF CRIME

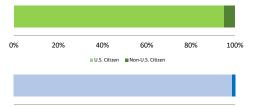
### Number of Federal Offenders Over Time



#### **Race and Gender**



### Citizenship, Guilty Pleas, and Trials



0%	20%	40%	60%	80%	100%
		Plos	Trial		

	TOTAL	Immigration	Drug Trafficking		Fraud/Theft /Embezzle			Money	
				Firearms		Robbery	Child Porn	Laundering	All Other
	143	1	61	27	11	5	9	5	24
Mean Sentence (months)	80		84	39	26	112	135	52	122
Median Sentence (months)	72		84	37	18	120	120	30	96
IMPRISONMENT									
<b>Total Receiving Imprisonment</b>	138	1	61	26	9	5	9	5	22
Prison Only	135	1	61	24	8	5	9	5	22
Up to 12 Months	4	1	0	2	0	0	0	0	1
13 to 60 Months	54	0	17	18	7	0	0	4	8
61 to 120 Months	55	0	37	4	1	4	5	1	3
Over 120 Months	22	0	7	0	0	1	4	0	10
Prison and Alternatives	3	0	0	2	1	0	0	0	0
PROBATION									
<b>Total Receiving Probation</b>	4	0	0	1	2	0	0	0	1
Probation Only	4	0	0	1	2	0	0	0	1
Probation and Alternatives	0	0	0	0	0	0	0	0	0
FINE ONLY	1	0	0	0	0	0	0	0	1

Cases with indeterminable sentence terms are excluded from the calculation of the Mean Sentence or Median Sentence category. Sentences greater than 470 months and probation were included in the sentence average computations as 470 months and zero months, respectively. Cases in the Total Receiving Imprisonment, Total Receiving Probation, and Fine Only categories total 100 percent of all cases. Cases missing information required for a specific analysis were excluded from that analysis. Descriptions of variables used in this analysis are provided in Appendix A.

SOURCE: U.S. Sentencing Commission, 2018 - 2022 Datafiles, USSCFY18 - USSCFY22.