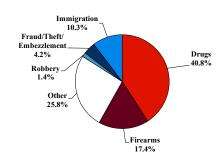
District at a Glance

Eastern District of Washington

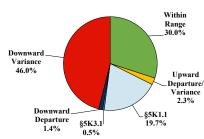
Fiscal Year 2022



Type of Crime

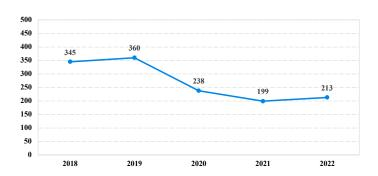


Sentence Imposed Relative to the Guideline Range

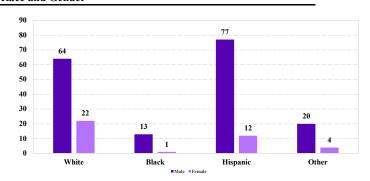


SENTENCING INFORMATION BY TYPE OF CRIME

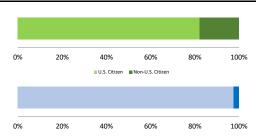
Number of Federal Offenders Over Time



Race and Gender



Citizenship, Guilty Pleas, and Trials



			Drug		Fraud/Theft	■Plea ■Trial		Money	
_	TOTAL	Immigration	Trafficking	Firearms	/Embezzle	Robbery	Child Porn	Laundering	All Other
	213	22	86	37	9	3	9	0	47
Mean Sentence (months)	58	9	74	31	9	79	72		78
Median Sentence (months)	30	7	60	18	0	84	60		24
IMPRISONMENT									
Total Receiving Imprisonment	190	22	83	28	3	3	9	0	42
Prison Only	187	22	82	26	3	3	9	0	42
Up to 12 Months	44	17	12	4	1	0	0	0	10
13 to 60 Months	77	5	30	15	2	1	6	0	18
61 to 120 Months	38	0	25	7	0	2	2	0	2
Over 120 Months	28	0	15	0	0	0	1	0	12
Prison and Alternatives	3	0	1	2	0	0	0	0	0
PROBATION									
Total Receiving Probation	22	0	3	9	6	0	0	0	4
Probation Only	22	0	3	9	6	0	0	0	4
Probation and Alternatives	0	0	0	0	0	0	0	0	0
FINE ONLY	1	0	0	0	0	0	0	0	1

Cases with indeterminable sentence terms are excluded from the calculation of the Mean Sentence or Median Sentence category. Sentences greater than 470 months and probation were included in the sentence average computations as 470 months and zero months, respectively. Cases in the Total Receiving Imprisonment, Total Receiving Probation, and Fine Only categories total 100 percent of all cases. Cases missing information required for a specific analysis were excluded from that analysis. Descriptions of variables used in this analysis are provided in Appendix A.