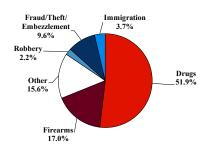
District at a Glance

District of Vermont

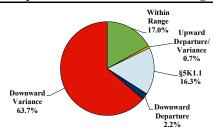
Fiscal Year 2022



Type of Crime

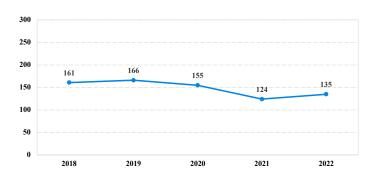


Sentence Imposed Relative to the Guideline Range

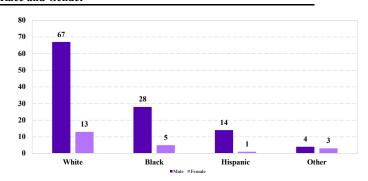


SENTENCING INFORMATION BY TYPE OF CRIME

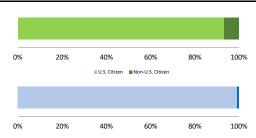
Number of Federal Offenders Over Time



Race and Gender



Citizenship, Guilty Pleas, and Trials



			Drug		Fraud/Theft	Piea Inai		Money	
_	TOTAL	Immigration	Trafficking	Firearms	/Embezzle	Robbery	Child Porn	Laundering	All Other
	135	5	63	23	13	3	4	3	21
Mean Sentence (months)	37	1	37	21	6	44	119	54	59
Median Sentence (months)	18	0	36	12	0	42	138	60	7
IMPRISONMENT									
Total Receiving Imprisonment	126	5	61	21	10	3	4	3	19
Prison Only	124	5	60	20	10	3	4	3	19
Up to 12 Months	45	5	17	7	6	0	1	0	9
13 to 60 Months	56	0	33	11	4	3	0	2	3
61 to 120 Months	16	0	8	2	0	0	1	1	4
Over 120 Months	7	0	2	0	0	0	2	0	3
Prison and Alternatives	2	0	1	1	0	0	0	0	0
PROBATION									
Total Receiving Probation	9	0	2	2	3	0	0	0	2
Probation Only	8	0	2	2	2	0	0	0	2
Probation and Alternatives	1	0	0	0	1	0	0	0	0
FINE ONLY	0	0	0	0	0	0	0	0	0

Cases with indeterminable sentence terms are excluded from the calculation of the Mean Sentence or Median Sentence category. Sentences greater than 470 months and probation were included in the sentence average computations as 470 months and zero months, respectively. Cases in the Total Receiving Imprisonment, Total Receiving Probation, and Fine Only categories total 100 percent of all cases. Cases missing information required for a specific analysis were excluded from that analysis. Descriptions of variables used in this analysis are provided in Appendix A.