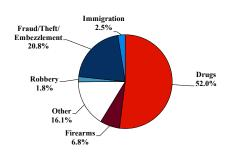
District at a Glance

Western District of Virginia

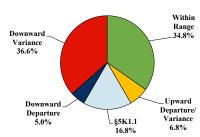
Fiscal Year 2022



Type of Crime

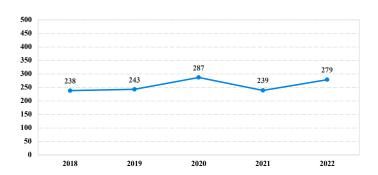


Sentence Imposed Relative to the Guideline Range

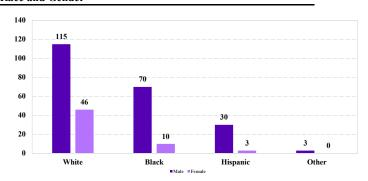


SENTENCING INFORMATION BY TYPE OF CRIME

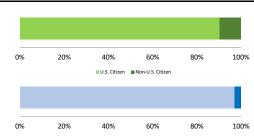
Number of Federal Offenders Over Time



Race and Gender



Citizenship, Guilty Pleas, and Trials



			Drug		Fraud/Theft	■ Plea ■ Trial		Money	
_	TOTAL 279	Immigration 7		Firearms 19	/Embezzle 58	Robbery 5	Child Porn 6	Laundering 7	All Other
Mean Sentence (months)	79	9	96	31	22	129	115	168	116
Median Sentence (months)	60	0	87	36	18	77	114	72	59
IMPRISONMENT									
Total Receiving Imprisonment	251	4	141	16	43	5	6	5	31
Prison Only	246	4	139	15	42	5	6	5	30
Up to 12 Months	22	1	4	3	10	0	0	0	4
13 to 60 Months	98	3	42	10	29	2	0	1	11
61 to 120 Months	77	0	57	2	2	2	5	1	8
Over 120 Months	49	0	36	0	1	1	1	3	7
Prison and Alternatives	5	0	2	1	1	0	0	0	1
PROBATION									
Total Receiving Probation	28	3	4	3	15	0	0	2	1
Probation Only	15	3	1	1	8	0	0	1	1
Probation and Alternatives	13	0	3	2	7	0	0	1	0
FINE ONLY	0	0	0	0	0	0	0	0	0

Cases with indeterminable sentence terms are excluded from the calculation of the Mean Sentence or Median Sentence category. Sentences greater than 470 months and probation were included in the sentence average computations as 470 months and zero months, respectively. Cases in the Total Receiving Imprisonment, Total Receiving Probation, and Fine Only categories total 100 percent of all cases. Cases missing information required for a specific analysis were excluded from that analysis. Descriptions of variables used in this analysis are provided in Appendix A.