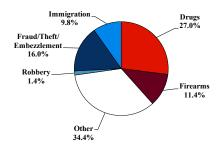
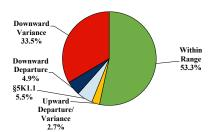
District at a Glance Eastern District of Virginia Fiscal Year 2022



Type of Crime

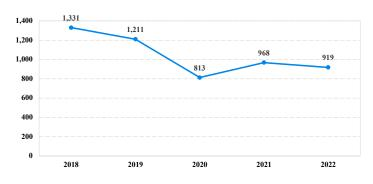


Sentence Imposed Relative to the Guideline Range

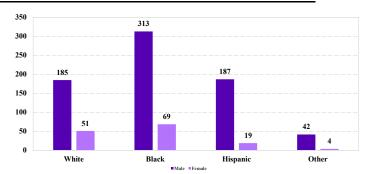


SENTENCING INFORMATION BY TYPE OF CRIME

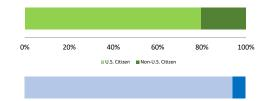
Number of Federal Offenders Over Time



Race and Gender



Citizenship, Guilty Pleas, and Trials



0% 20% 40% 60% 80% 100%

			Drug		Fraud/Theft	Plea Trial		Money	
	TOTAL	Immigration	Trafficking	Firearms	/Embezzle	Robbery	Child Porn	Laundering	All Other
	919	90	233	105	147	13	34	17	280
Mean Sentence (months)	56	9	92	61	27	182	85	111	43
Median Sentence (months)	24	6	66	54	18	154	78	84	0
IMPRISONMENT									
Total Receiving Imprisonment	715	90	228	100	114	13	33	16	121
Prison Only	691	90	224	96	104	12	33	15	117
Up to 12 Months	133	58	6	3	25	0	1	0	40
13 to 60 Months	305	32	96	60	64	0	10	6	37
61 to 120 Months	134	0	63	25	12	3	19	3	9
Over 120 Months	119	0	59	8	3	9	3	6	31
Prison and Alternatives	24	0	4	4	10	1	0	1	4
PROBATION									
Total Receiving Probation	153	0	5	5	27	0	1	1	114
Probation Only	131	0	2	2	18	0	0	1	108
Probation and Alternatives	22	0	3	3	9	0	1	0	6
FINE ONLY	51	0	0	0	6	0	0	0	45

Cases with indeterminable sentence terms are excluded from the calculation of the Mean Sentence or Median Sentence category. Sentences greater than 470 months and probation were included in the sentence average computations as 470 months and zero months, respectively. Cases in the Total Receiving Imprisonment, Total Receiving Probation, and Fine Only categories total 100 percent of all cases. Cases missing information required for a specific analysis were excluded from that analysis. Descriptions of variables used in this analysis are provided in Appendix A.

SOURCE: U.S. Sentencing Commission, 2018 - 2022 Datafiles, USSCFY18 - USSCFY22.