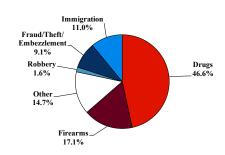
# District at a Glance

# **Eastern District of Texas**

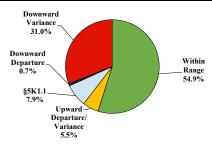
# Fiscal Year 2022



Type of Crime

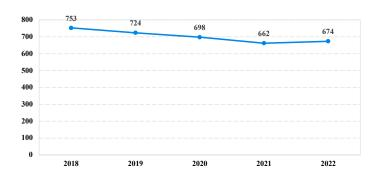


## Sentence Imposed Relative to the Guideline Range

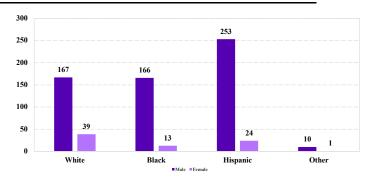


#### SENTENCING INFORMATION BY TYPE OF CRIME

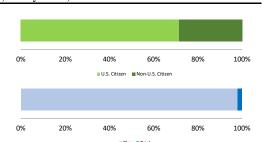
### **Number of Federal Offenders Over Time**



#### Race and Gender



### Citizenship, Guilty Pleas, and Trials



			Drug		Fraud/Theft	Piea Irriai		Money	
_	TOTAL	Immigration	Trafficking	Firearms	/Embezzle	Robbery	Child Porn	Laundering	All Other
	674	74	311	115	61	11	12	24	66
Mean Sentence (months)	81	26	115	50	38	123	120	68	61
Median Sentence (months)	60	21	120	46	24	120	99	62	27
IMPRISONMENT									
<b>Total Receiving Imprisonment</b>	637	74	307	109	50	10	12	20	55
Prison Only	635	74	307	109	48	10	12	20	55
Up to 12 Months	51	24	8	4	10	0	0	0	5
13 to 60 Months	253	45	62	70	31	4	1	8	32
61 to 120 Months	191	5	124	34	3	1	6	9	9
Over 120 Months	140	0	113	1	4	5	5	3	9
Prison and Alternatives	2	0	0	0	2	0	0	0	0
PROBATION									
<b>Total Receiving Probation</b>	37	0	4	6	11	1	0	4	11
Probation Only	25	0	3	6	6	1	0	3	6
Probation and Alternatives	12	0	1	0	5	0	0	1	5
FINE ONLY	0	0	0	0	0	0	0	0	0

Cases with indeterminable sentence terms are excluded from the calculation of the Mean Sentence or Median Sentence category. Sentences greater than 470 months and probation were included in the sentence average computations as 470 months and zero months, respectively. Cases in the Total Receiving Imprisonment, Total Receiving Probation, and Fine Only categories total 100 percent of all cases. Cases missing information required for a specific analysis were excluded from that analysis. Descriptions of variables used in this analysis are provided in Appendix A.