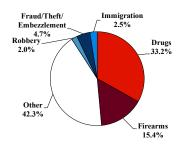
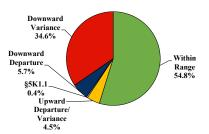
# **District at a Glance** District of South Dakota Fiscal Year 2022



## **Type of Crime**

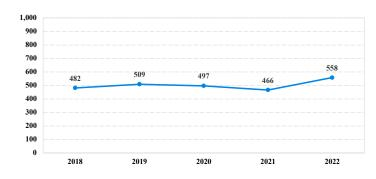


### Sentence Imposed Relative to the Guideline Range

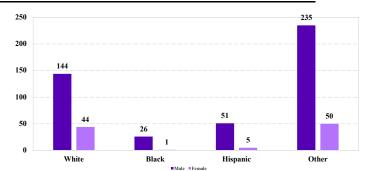


#### SENTENCING INFORMATION BY TYPE OF CRIME

### Number of Federal Offenders Over Time



#### **Race and Gender**



#### Citizenship, Guilty Pleas, and Trials



0%	20%	40%	60%	80%	100%
		Plo	Trial		

			Drug		Fraud/Theft	Plea Irial		Money	
	TOTAL	Immigration	Trafficking	Firearms	/Embezzle	Robbery	<b>Child Porn</b>	Laundering	All Other
	558	14	184	86	26	11	23	7	207
Mean Sentence (months)	77	5	119	33	13	113	98	181	62
Median Sentence (months)	42	0	120	30	0	116	72	235	22
IMPRISONMENT									
<b>Total Receiving Imprisonment</b>	533	13	183	81	17	11	23	6	199
Prison Only	507	13	180	79	16	11	20	6	182
Up to 12 Months	72	11	3	10	9	0	0	0	39
13 to 60 Months	219	2	46	61	5	3	9	1	92
61 to 120 Months	111	0	69	7	2	4	6	1	22
Over 120 Months	105	0	62	1	0	4	5	4	29
Prison and Alternatives	26	0	3	2	1	0	3	0	17
PROBATION									
<b>Total Receiving Probation</b>	25	1	1	5	9	0	0	1	8
Probation Only	23	1	1	4	9	0	0	1	7
Probation and Alternatives	2	0	0	1	0	0	0	0	1
FINE ONLY	0	0	0	0	0	0	0	0	0

Cases with indeterminable sentence terms are excluded from the calculation of the Mean Sentence or Median Sentence category. Sentences greater than 470 months and probation were included in the sentence average computations as 470 months and zero months, respectively. Cases in the Total Receiving Imprisonment, Total Receiving Probation, and Fine Only categories total 100 percent of all cases. Cases missing information required for a specific analysis were excluded from that analysis. Descriptions of variables used in this analysis are provided in Appendix A.

SOURCE: U.S. Sentencing Commission, 2018 - 2022 Datafiles, USSCFY18 - USSCFY22.