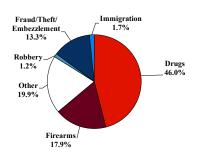
District at a Glance

District of South Carolina

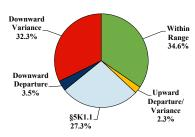
Fiscal Year 2022



Type of Crime

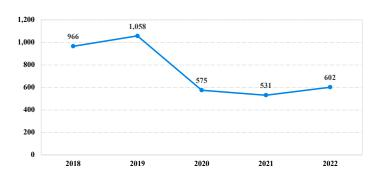


Sentence Imposed Relative to the Guideline Range

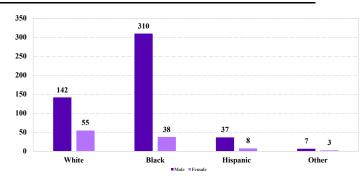


SENTENCING INFORMATION BY TYPE OF CRIME

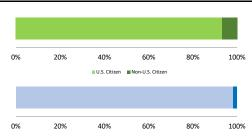
Number of Federal Offenders Over Time



Race and Gender



Citizenship, Guilty Pleas, and Trials



	Drug				Fraud/Theft			Money		
_	TOTAL	Immigration	Trafficking	Firearms	/Embezzle	Robbery	Child Porn	Laundering	All Other	
	602	10	277	108	80	7	12	21	87	
Mean Sentence (months)	70	7	87	67	20	130	56	66	73	
Median Sentence (months)	60	5	80	60	11	121	60	30	15	
IMPRISONMENT										
Total Receiving Imprisonment	533	8	268	97	61	7	12	19	61	
Prison Only	524	8	263	97	60	6	11	18	61	
Up to 12 Months	80	6	31	3	22	0	2	3	13	
13 to 60 Months	181	2	64	46	31	0	6	7	25	
61 to 120 Months	160	0	99	37	6	3	3	5	7	
Over 120 Months	103	0	69	11	1	3	0	3	16	
Prison and Alternatives	9	0	5	0	1	1	1	1	0	
PROBATION										
Total Receiving Probation	69	2	9	11	19	0	0	2	26	
Probation Only	51	1	6	9	18	0	0	1	16	
Probation and Alternatives	18	1	3	2	1	0	0	1	10	
FINE ONLY	0	0	0	0	0	0	0	0	0	

Cases with indeterminable sentence terms are excluded from the calculation of the Mean Sentence or Median Sentence category. Sentences greater than 470 months and probation were included in the sentence average computations as 470 months and zero months, respectively. Cases in the Total Receiving Imprisonment, Total Receiving Probation, and Fine Only categories total 100 percent of all cases. Cases missing information required for a specific analysis were excluded from that analysis. Descriptions of variables used in this analysis are provided in Appendix A.