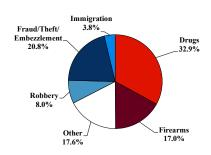
District at a Glance

Eastern District of Pennsylvania

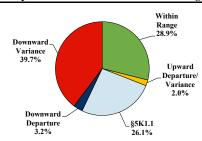
Fiscal Year 2022



Type of Crime

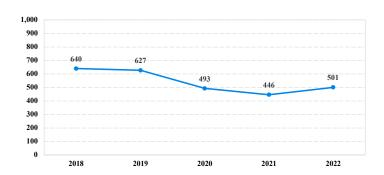


Sentence Imposed Relative to the Guideline Range

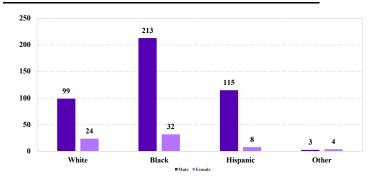


SENTENCING INFORMATION BY TYPE OF CRIME

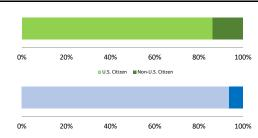
Number of Federal Offenders Over Time



Race and Gender



Citizenship, Guilty Pleas, and Trials



			Drug		Fraud/Theft	The Thu		Money	
_	TOTAL 501	Immigration 19	Trafficking 164	Firearms 85	/Embezzle 104	Robbery 40	Child Porn 16	Laundering 6	All Other 67
Mean Sentence (months)	60	18	67	65	17	113	110	26	74
Median Sentence (months)	37	18	53	48	6	108	104	10	30
IMPRISONMENT									
Total Receiving Imprisonment	433	18	151	79	66	40	16	5	58
Prison Only	414	18	148	74	60	40	16	5	53
Up to 12 Months	61	5	17	4	20	1	1	2	11
13 to 60 Months	179	13	62	39	36	5	0	2	22
61 to 120 Months	106	0	48	21	2	18	9	1	7
Over 120 Months	68	0	21	10	2	16	6	0	13
Prison and Alternatives	19	0	3	5	6	0	0	0	5
PROBATION									
Total Receiving Probation	68	1	13	6	38	0	0	1	9
Probation Only	53	1	10	6	30	0	0	0	6
Probation and Alternatives	15	0	3	0	8	0	0	1	3
FINE ONLY	0	0	0	0	0	0	0	0	0

Cases with indeterminable sentence terms are excluded from the calculation of the Mean Sentence or Median Sentence category. Sentences greater than 470 months and probation were included in the sentence average computations as 470 months and zero months, respectively. Cases in the Total Receiving Imprisonment, Total Receiving Probation, and Fine Only categories total 100 percent of all cases. Cases missing information required for a specific analysis were excluded from that analysis. Descriptions of variables used in this analysis are provided in Appendix A.