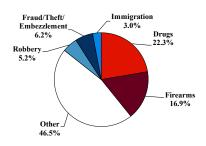
# District at a Glance

## Northern District of Oklahoma

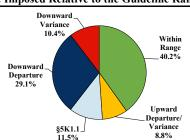
### Fiscal Year 2022



### Type of Crime

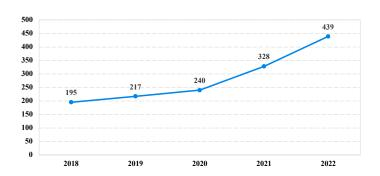


### Sentence Imposed Relative to the Guideline Range

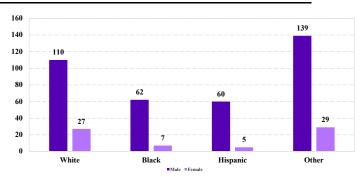


#### SENTENCING INFORMATION BY TYPE OF CRIME

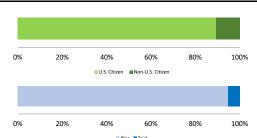
### **Number of Federal Offenders Over Time**



#### Race and Gender



### Citizenship, Guilty Pleas, and Trials



			Drug Trafficking	Firearms	Fraud/Theft /Embezzle 27	■ Ple	Child Porn  13	Money Laundering	All Other
	TOTAL 439	Immigration 13				Robbery 23			
Mean Sentence (months)	63	20	63	41	13	80	80		77
Median Sentence (months)	36	15	44	32	8	84	82		36
IMPRISONMENT									
<b>Total Receiving Imprisonment</b>	384	13	79	68	19	23	12	1	169
Prison Only	370	13	76	67	17	22	12	1	162
Up to 12 Months	47	5	4	7	5	0	0	0	26
13 to 60 Months	194	8	40	46	12	10	3	0	75
61 to 120 Months	72	0	20	13	0	6	7	1	25
Over 120 Months	57	0	12	1	0	6	2	0	36
Prison and Alternatives	14	0	3	1	2	1	0	0	7
PROBATION									
<b>Total Receiving Probation</b>	51	0	16	6	7	0	1	1	20
Probation Only	40	0	11	4	5	0	1	1	18
Probation and Alternatives	11	0	5	2	2	0	0	0	2
FINE ONLY	4	0	1	0	1	0	0	0	2

Cases with indeterminable sentence terms are excluded from the calculation of the Mean Sentence or Median Sentence category. Sentences greater than 470 months and probation were included in the sentence average computations as 470 months and zero months, respectively. Cases in the Total Receiving Imprisonment, Total Receiving Probation, and Fine Only categories total 100 percent of all cases. Cases missing information required for a specific analysis were excluded from that analysis. Descriptions of variables used in this analysis are provided in Appendix A.