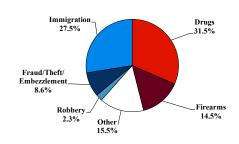
District at a Glance

National

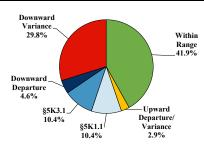
Fiscal Year 2022



Type of Crime

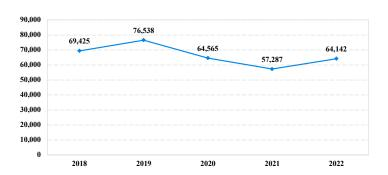


Sentence Imposed Relative to the Guideline Range

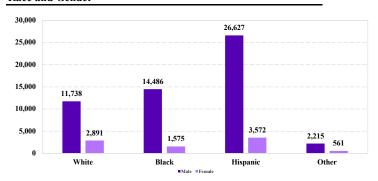


SENTENCING INFORMATION BY TYPE OF CRIME

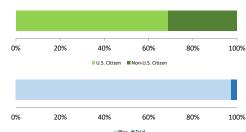
Number of Federal Offenders Over Time



Race and Gender



Citizenship, Guilty Pleas, and Trials



			Drug		Fraud/Theft	■Plea ■Trial		Money	
	TOTAL	Immigration	Trafficking	Firearms	/Embezzle	Robbery	Child Porn	Laundering	All Other
	64,142	17,652	19,938	9,318	5,520	1,444	1,435	1,192	7,643
Mean Sentence (months)	51	12	78	49	22	106	110	61	75
Median Sentence (months)	26	8	60	39	12	96	96	33	20
IMPRISONMENT									
Total Receiving Imprisonment	59,070	16,891	19,261	8,775	4,194	1,422	1,417	1,039	6,071
Prison Only	57,106	16,562	18,493	8,551	3,910	1,381	1,390	1,006	5,813
Up to 12 Months	14,434	9,731	1,365	570	1,143	42	32	164	1,387
13 to 60 Months	25,638	6,702	7,635	5,625	2,362	366	348	462	2,138
61 to 120 Months	10,304	126	5,806	2,007	330	496	589	207	743
Over 120 Months	6,730	3	3,687	349	75	477	421	173	1,545
Prison and Alternatives	1,964	329	768	224	284	41	27	33	258
PROBATION									
Total Receiving Probation	4,738	760	673	542	1,285	22	18	152	1,286
Probation Only	3,736	568	542	412	983	16	13	105	1,097
Probation and Alternatives	1,002	192	131	130	302	6	5	47	189
FINE ONLY	334	1	4	1	41	0	0	1	286

Cases with indeterminable sentence terms are excluded from the calculation of the Mean Sentence or Median Sentence category. Sentences greater than 470 months and probation were included in the sentence average computations as 470 months and zero months, respectively. Cases in the Total Receiving Imprisonment, Total Receiving Probation, and Fine Only categories total 100 percent of all cases. Cases missing information required for a specific analysis were excluded from that analysis. Descriptions of variables used in this analysis are provided in Appendix A.