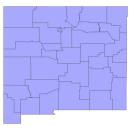
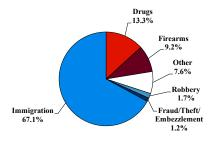
District at a Glance District of New Mexico

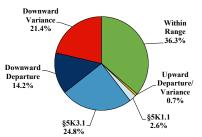
Fiscal Year 2022



Type of Crime

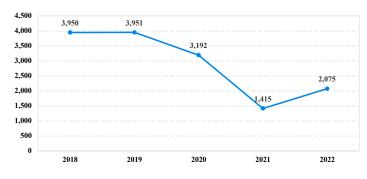


Sentence Imposed Relative to the Guideline Range

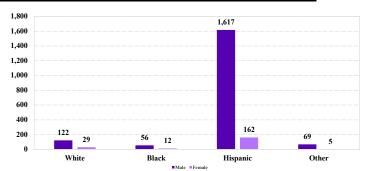


SENTENCING INFORMATION BY TYPE OF CRIME

Number of Federal Offenders Over Time



Race and Gender



Citizenship, Guilty Pleas, and Trials



0%	20%	40%	60%	80%	100%
		Ple	a 🗖 Trial		

			Drug		Fraud/Theft	Plea Trial		Money	
	TOTAL	Immigration	Trafficking	Firearms	/Embezzle	Robbery	Child Porn	Laundering	All Other
	2,075	1,392	274	191	24	36	11	15	132
Mean Sentence (months)	26	10	62	42	19	77	157	42	80
Median Sentence (months)	10	6	56	36	17	63	121	18	41
IMPRISONMENT									
Total Receiving Imprisonment	2,043	1,381	273	185	18	36	11	13	126
Prison Only	1,844	1,336	201	145	17	28	8	11	98
Up to 12 Months	1,047	973	31	14	3	1	1	5	19
13 to 60 Months	635	360	95	105	13	14	1	1	46
61 to 120 Months	104	3	53	23	1	7	2	3	12
Over 120 Months	58	0	22	3	0	6	4	2	21
Prison and Alternatives	199	45	72	40	1	8	3	2	28
PROBATION									
Total Receiving Probation	32	11	1	6	6	0	0	2	6
Probation Only	27	7	0	6	6	0	0	2	6
Probation and Alternatives	5	4	1	0	0	0	0	0	0
FINE ONLY	0	0	0	0	0	0	0	0	0

Cases with indeterminable sentence terms are excluded from the calculation of the Mean Sentence or Median Sentence category. Sentences greater than 470 months and probation were included in the sentence average computations as 470 months and zero months, respectively. Cases in the Total Receiving Imprisonment, Total Receiving Probation, and Fine Only categories total 100 percent of all cases. Cases missing information required for a specific analysis were excluded from that analysis. Descriptions of variables used in this analysis are provided in Appendix A.

SOURCE: U.S. Sentencing Commission, 2018 - 2022 Datafiles, USSCFY18 - USSCFY22.