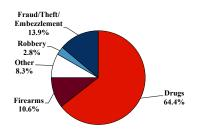
# District at a Glance

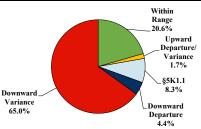
# **District of New Hampshire** Fiscal Year 2022



## **Type of Crime**

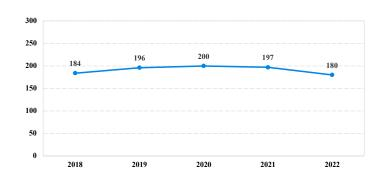


#### Sentence Imposed Relative to the Guideline Range

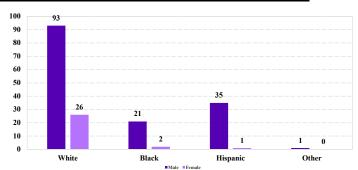


## SENTENCING INFORMATION BY TYPE OF CRIME

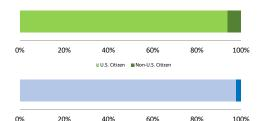
## Number of Federal Offenders Over Time



#### **Race and Gender**



#### Citizenship, Guilty Pleas, and Trials



			Drug		Fraud/Theft	Plea Trial		Money	
	TOTAL 180	Immigration 0		Firearms 19	/Embezzle 25	Robbery 5	Child Porn 5	Laundering 2	All Other 10
Mean Sentence (months)	38		43	22	11	66	71		47
Median Sentence (months)	24		40	24	4	70	78		10
IMPRISONMENT									
<b>Total Receiving Imprisonment</b>	160	0	108	17	15	5	5	2	8
Prison Only	153	0	106	17	11	5	4	2	8
Up to 12 Months	42	0	27	6	4	0	0	2	3
13 to 60 Months	66	0	44	10	7	2	1	0	2
61 to 120 Months	42	0	33	1	0	3	3	0	2
Over 120 Months	3	0	2	0	0	0	0	0	1
Prison and Alternatives	7	0	2	0	4	0	1	0	0
PROBATION									
<b>Total Receiving Probation</b>	20	0	6	2	10	0	0	0	2
Probation Only	17	0	6	2	7	0	0	0	2
Probation and Alternatives	3	0	0	0	3	0	0	0	0
FINE ONLY	0	0	0	0	0	0	0	0	0

Cases with indeterminable sentence terms are excluded from the calculation of the Mean Sentence or Median Sentence category. Sentences greater than 470 months and probation were included in the sentence average computations as 470 months and zero months, respectively. Cases in the Total Receiving Imprisonment, Total Receiving Probation, and Fine Only categories total 100 percent of all cases. Cases missing information required for a specific analysis were excluded from that analysis. Descriptions of variables used in this analysis are provided in Appendix A.

SOURCE: U.S. Sentencing Commission, 2018 - 2022 Datafiles, USSCFY18 - USSCFY22.