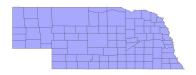
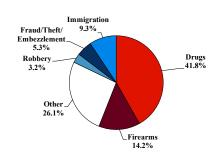
District at a Glance

District of Nebraska

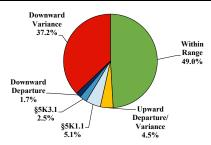
Fiscal Year 2022



Type of Crime

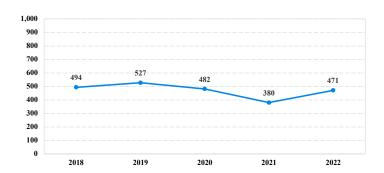


Sentence Imposed Relative to the Guideline Range

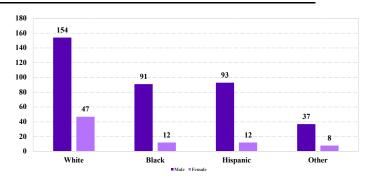


SENTENCING INFORMATION BY TYPE OF CRIME

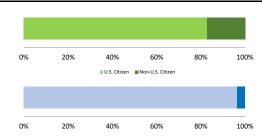
Number of Federal Offenders Over Time



Race and Gender



Citizenship, Guilty Pleas, and Trials



			Drug		Fraud/Theft	■ Plea ■ Trial		Money	
_	TOTAL	Immigration	Trafficking	Firearms	/Embezzle	Robbery	Child Porn	Laundering	All Other
	471	44	197	67	25	15	27	2	94
Mean Sentence (months)	76	8	112	38	12	115	98		62
Median Sentence (months)	60	6	96	36	6	84	90		27
IMPRISONMENT									
Total Receiving Imprisonment	444	44	195	62	18	15	27	1	82
Prison Only	435	44	195	60	16	14	27	1	78
Up to 12 Months	69	38	4	7	9	0	0	0	11
13 to 60 Months	150	6	45	42	7	5	8	0	37
61 to 120 Months	119	0	77	10	0	5	12	0	15
Over 120 Months	97	0	69	1	0	4	7	1	15
Prison and Alternatives	9	0	0	2	2	1	0	0	4
PROBATION									
Total Receiving Probation	27	0	2	5	7	0	0	1	12
Probation Only	25	0	2	5	6	0	0	1	11
Probation and Alternatives	2	0	0	0	1	0	0	0	1
FINE ONLY	0	0	0	0	0	0	0	0	0

Cases with indeterminable sentence terms are excluded from the calculation of the Mean Sentence or Median Sentence category. Sentences greater than 470 months and probation were included in the sentence average computations as 470 months and zero months, respectively. Cases in the Total Receiving Imprisonment, Total Receiving Probation, and Fine Only categories total 100 percent of all cases. Cases missing information required for a specific analysis were excluded from that analysis. Descriptions of variables used in this analysis are provided in Appendix A.