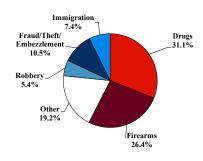
# District at a Glance

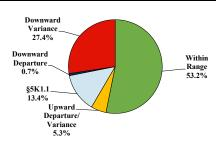
# Western District of North Carolina Number of Federal Offenders Over Time

## Fiscal Year 2022

**Type of Crime** 

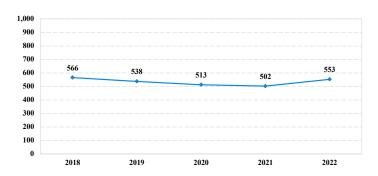


### Sentence Imposed Relative to the Guideline Range

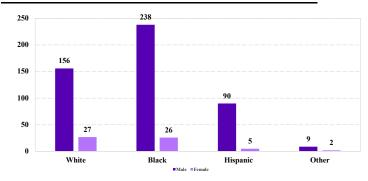


#### SENTENCING INFORMATION BY TYPE OF CRIME

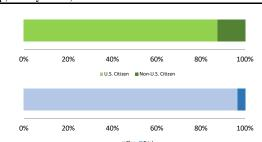




#### Race and Gender



### Citizenship, Guilty Pleas, and Trials



			Drug		Fraud/Theft	<u>_</u> .		Money	
	TOTAL 553	Immigration 41	Trafficking 172	Firearms 146	/Embezzle	Robbery 30	Child Porn 22	Laundering 19	All Other 65
Mean Sentence (months)	83	11	117	58	31	123	115	89	107
Median Sentence (months)	60	7	120	47	24	121	97	60	48
IMPRISONMENT									
<b>Total Receiving Imprisonment</b>	523	41	172	143	49	29	22	18	49
Prison Only	517	41	172	142	47	29	22	17	47
Up to 12 Months	50	29	3	5	7	0	0	0	6
13 to 60 Months	205	12	45	88	33	3	3	8	13
61 to 120 Months	138	0	55	42	6	11	11	5	8
Over 120 Months	124	0	69	7	1	15	8	4	20
Prison and Alternatives	6	0	0	1	2	0	0	1	2
PROBATION									
<b>Total Receiving Probation</b>	30	0	0	3	9	1	0	1	16
Probation Only	19	0	0	2	6	0	0	1	10
Probation and Alternatives	11	0	0	1	3	1	0	0	6
FINE ONLY	0	0	0	0	0	0	0	0	0

Cases with indeterminable sentence terms are excluded from the calculation of the Mean Sentence or Median Sentence category. Sentences greater than 470 months and probation were included in the sentence average computations as 470 months and zero months, respectively. Cases in the Total Receiving Imprisonment, Total Receiving Probation, and Fine Only categories total 100 percent of all cases. Cases missing information required for a specific analysis were excluded from that analysis. Descriptions of variables used in this analysis are provided in Appendix A.