
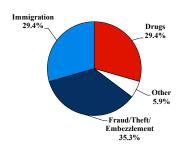
District at a Glance

Northern Mariana Islands

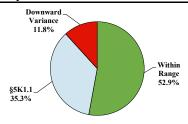
Fiscal Year 2022



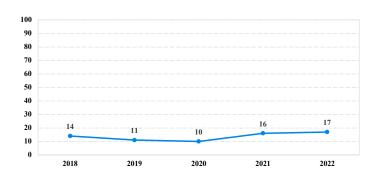
Type of Crime



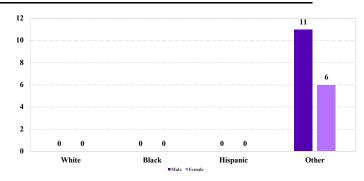
Sentence Imposed Relative to the Guideline Range



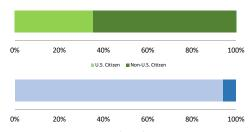
Number of Federal Offenders Over Time



Race and Gender



Citizenship, Guilty Pleas, and Trials



SENTENCING INFORMATION BY TYPE OF CRIME

			Drug		Fraud/Theft	■Plea ■Trial		Money	
_	TOTAL 17	Immigration 5	Trafficking 5	Firearms 0	/Embezzle	Robbery 0	Child Porn 1	Laundering 0	All Other
Mean Sentence (months)	18	11	31		1				
Median Sentence (months)	6	8	24		0				
IMPRISONMENT									
Total Receiving Imprisonment	12	3	4	0	4	0	1	0	0
Prison Only	11	2	4	0	4	0	1	0	0
Up to 12 Months	4	0	0	0	4	0	0	0	0
13 to 60 Months	6	2	4	0	0	0	0	0	0
61 to 120 Months	1	0	0	0	0	0	1	0	0
Over 120 Months	0	0	0	0	0	0	0	0	0
Prison and Alternatives	1	1	0	0	0	0	0	0	0
PROBATION									
Total Receiving Probation	5	2	1	0	2	0	0	0	0
Probation Only	4	1	1	0	2	0	0	0	0
Probation and Alternatives	1	1	0	0	0	0	0	0	0
FINE ONLY	0	0	0	0	0	0	0	0	0

Cases with indeterminable sentence terms are excluded from the calculation of the Mean Sentence or Median Sentence category. Sentences greater than 470 months and probation were included in the sentence average computations as 470 months and zero months, respectively. Cases in the Total Receiving Imprisonment, Total Receiving Probation, and Fine Only categories total 100 percent of all cases. Cases missing information required for a specific analysis were excluded from that analysis. Descriptions of variables used in this analysis are provided in Appendix A.